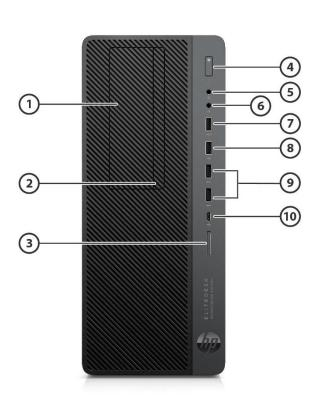
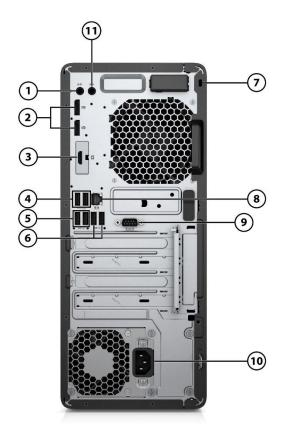
Overview

HP EliteDesk 800 G4 Workstation Edition



- 1. 5.25-inch Half-Height Drive Bay (behind bezel)
- 2. Slim optical drive (optional)
- 3. SD 4 Card Reader (optional)
- 4. Dual-state power button
- 5. Universal Audio Jack with CTIA headset support
- 6. Headphone connector
- 7. USB 2.0 port (fast charging port)
- 8. USB 2.0 port
- 9. USB 3.1 Gen2 ports (2) (10 Gbit/s data speed)
- 10. USB Type-C™ port (10 Gbit/s data speed)



- 1. Audio-out jack for powered audio devices
- 2. Dual-Mode DisplayPort™ 1.2 (DP++) (2)
- 3. Optional Flex I/O port (DisplayPort™ 1.2, HDMI, VGA or USB-C™) (USB-C™ option has alt mode DisplayPort™ 1.2 or 15W output) Shown here HDMI installed
- 4. USB 2.0 ports with wake from S4/S5 (2)
- 5. USB 3.1 Gen2 ports (2) (10 Gbit/s data speed)
- 6. USB 3.1 Gen1 ports (2) (5 Gbit/s data speed)
- 7. Cable lock slot
- 8. RJ-45 (network) jack
- 9. Optional serial port shown here installed
- 10. Power cord connector
- 11. Audio-in jack



Features

AT A GLANCE

- Intel® Q370 chipset supporting Intel® 8th generation Core™ processors, featuring integrated Intel® UHD Graphics and Intel® vPro™ Technology (available with Core i5 and Core i7 processors) 1,4
- Processors up to 95W
- Intel® UHD graphics as well as optional discrete graphics
- Intel® Ethernet Connection I219LM GbE LOM integrated network connection
- DDR4 Synchronous Dynamic Random Access Memory (SDRAM) (Transfer rates up to 2666 MT/s)
- Support for up to three monitors via two standard DisplayPort™ 1.2 connectors and an optional third video port connector
 which provides the following choices: HDMI, VGA, DisplayPort™ 1.2, or USB Type-C™ with DisplayPort™ 1.2 for all
 platforms²
- Configurable 3rd rear I/O with video port (HDMI, DisplayPort™ 1.2, VGA, Type-C™ with DisplayPort™ 1.2) or Thunderbolt™
 3.0 (PCIe card)
- Selection of discrete graphic cards to configure systems to up to 7 displays²
- VR ready cards on the 800 G4 Workstation Edition
- Models can be configured with multiple data drives in a RAID array
- Enhanced Security With:

HP Sure Click

HP Sure Start Gen4

HP Sure Run

HP Sure Recover

HP Manageability Integration Kit

HP WorkWise

HP BIOSphere Gen4

HP Client Security Manager Gen4

Notification with HP Image Assistant Gen3

Multifactor Authentication

- High efficiency energy saving power supply options
- ENERGY STAR® certified. EPEAT® Gold registered where applicable/supported. Registration may vary by country. See http://www.epeat.net for registration status by country. Search keyword generator on HP's 3rd party option store for solar generator accessories at http://www.hp.com/go/options.
- CCC, CECP and SEPA Certified
- Workstation chassis and all internal components and modules are manufactured with low halogen content³
- Dust filter available for all platforms
- Protected by HP Services, including limited warranties up to 3-3-3 (terms and conditions vary by country; certain restrictions and exclusions apply); Care Packs available with up to 5 years Next Business Day Onsite Hardware Support
- 1. Multi core is designed to improve performance of certain software products. Not all customers or software applications will necessarily benefit from use of this technology. Performance and clock frequency will vary depending on application workload and your hardware and software configurations. Intel's numbering, branding and/or naming is not a measurement of higher performance
- 2. DisplayPort™ multi-stream monitors 'daisy-chained' together.
- 3. External power supplies, power cords, cables and peripherals are not low halogen. Service parts obtained after purchase may not be low halogen.
- 4. Some functionality of vPro technology, such as Intel Active management technology and Intel Virtualization technology, requires additional 3rd party software in order to run. Availability of future "virtual appliances" applications for Intel vPro technology is dependant on 3rd party software providers. Compatibility of this generation of Intel vPro technology-based hardware with with future "virtual appliances" is yet to be determined."

NOTE: See important legal disclosures for all listed specs in their respective features sections.

OPERATING SYSTEM



Features

Preinstalled Windows® 10 Pro 64¹

Windows® 10 Pro 64 (National Academic License)2

Windows® 10 Home 641

Windows® 10 Home Single Language 641

FreeDos 2.0

Web-supported only Windows® 10 Enterprise 64¹

1. Not all features are available in all editions or versions of Windows. Systems may require upgraded and/or separately purchased hardware, drivers, software or BIOS update to take full advantage of Windows functionality. Windows 10 is automatically updated, which is always enabled. ISP fees may apply and additional requirements may apply over time for updates. See http://www.windows.com/.

2. Some devices for academic use will automatically be updated to Windows 10 Pro Education with the Windows 10 Anniversary Update. Features vary; see https://aka.ms/ProEducation for Windows 10 Pro Education feature information.

NOTE: Your product does not support Windows 8 or Windows 7

In accordance with Microsoft's support policy, HP does not support the Windows® 8 or Windows 7 operating system on products configured with Intel and AMD® 7th generation and forward processors or provide any Windows® 8 or Windows 7 drivers on http://www.support.hp.com

CHIPSET

Intel® Q370 PCH-H- vPro™

PROCESSORS

Intel® 8th Generation Core™ Processors

Intel® Core™ i7 8700K Processor with Intel® UHD Graphics 630 (3.7GHz, up to 4.7GHz with Intel® Turbo Boost,12MB cache, 6 cores) 95W¹

Supports Intel® vPro™Technology⁴

Intel® Core™ i7+ 8700K Processor with Intel® UHD Graphics 630 (3.7 GHz, up to 4.7GHz with Intel® Optane™ Memory, 12 MB cache, 6 cores)^{1,2}

Supports Intel® vPro™Technology⁴

Intel® Core™ i7 8700 processor with Intel® UHD Graphics 630 (3.2 GHz, up to 4.6 GHz with Intel® Turbo Boost, 12 MB cache, 6 cores)¹,3

Supports Intel® vPro™Technology⁴

Intel® Core™ i7+ 8700 processor (Core i7 and 16GB Intel® Optane™ memory) with Intel® UHD Graphics 630 (3.2 GHz, up to 4.6 GHz with Intel® Turbo Boost, 12 MB cache, 6 cores)^{1,2,3}

Supports Intel® vPro™Technology⁴

Intel® Core™ i5 8600K Processor with Intel® UHD Graphics 630 (up to 3.6GHz, 9MB cache, 6 cores) 95W1

Supports Intel® vPro™Technology⁴

Intel® Core™ i5+ 8600K processor (Core i5 and 16GB Intel® Optane™ memory) with Intel® HD Graphics 630 (3.1 GHz, up to 4.3 GHz with Intel® Turbo Boost, 9 MB cache, 6 cores)^{1,2,3}

Supports Intel® vPro™Technology⁴

Intel® Core™ i5 8600 processor with Intel® UHD Graphics 630 (3.1 GHz, up to 4.3 GHz with Intel® Turbo Boost, 9 MB cache, 6 cores)¹,3

Supports Intel® vPro™Technology⁴

Intel® Core™ i5+ 8600 processor (Core i5 and 16GB Intel® Optane™ memory) with Intel® UHD Graphics 630 (3.1 GHz, up to 4.3 GHz with Intel® Turbo Boost, 9 MB cache, 6 cores)^{1,2,3}



Features

Supports Intel® vPro™Technology⁴

Intel® Core™ i5 8500 processor with Intel® UHD Graphics 630 (3.0 GHz, up to 4.1 GHz with Intel® Turbo Boost, 9 MB cache, 6 cores)^{1,3}

Supports Intel® vPro™Technology⁴

Intel® Core™ i5+ 8500 processor (Core i5 and 16GB Intel® Optane™ memory) with Intel® UHD Graphics 630 (3.0 GHz, up to 4.1 GHz with Intel® Turbo Boost, 9 MB cache, 6 cores)^{1,2,3}

Supports Intel® vPro™Technology⁴

Intel® Core™ i3 8300 processor with Intel® UHD Graphics 630 (3.7 GHz, 8 MB cache, 4 cores)¹

Intel® Core™ i3 8100 processor with Intel® UHD Graphics 630 (3.6 GHz, 6 MB cache, 4 cores)¹

Intel® 8th Generation Pentium® Processors

Intel® Pentium® Gold G5600 processor with Intel® UHD Graphics 630 (3.9 GHz, 4 MB cache, 2 cores)1

Intel® Pentium® Gold G5500 processor with Intel® UHD Graphics 630 (3.8 GHz, 4 MB cache, 2 cores)¹

Intel® Pentium® Gold G5400 processor with Intel® UHD Graphics 610 (3.7 GHz, 4 MB cache, 2 cores)¹

Intel® 8th Generation Celeron™ Processors

Intel® Celeron® G4900 processor with Intel® UHD Graphics 610 (3.1 GHz, 2 MB cache, 2 cores)¹

- 1. Multi-core is designed to improve performance of certain software products. Not all customers or software applications will necessarily benefit from use of this technology. Performance and clock frequency will vary depending on application workload and your hardware and software configurations. Intel's numbering, branding and/or naming is not a measurement of higher performance.
- 2. Intel® Optane™ memory system acceleration does not replace or increase the DRAM in your system.
- 3. Intel® Turbo Boost technology requires a Workstation with a processor with Intel Turbo Boost capability. Intel Turbo Boost performance varies depending on hardware, software and overall system configuration. See http://www.intel.com/technology/turboboost for more information.
- 4. Some functionality of vPro technology, such as Intel Active management technology and Intel Virtualization technology, requires additional 3rd party software in order to run. Availability of future "virtual appliances" applications for Intel vPro technology is dependent on 3rd party software providers. Compatibility of this generation of Intel vPro technology-based hardware with with future "virtual appliances" is yet to be determined."

GRAPHICS

Integrated Intel® Graphics

Intel® UHD Graphics 630 (integrated on 8th gen Core i7/i5/i3, Pentium® Gold G5600, G5500) Intel® UHD Graphics 610 (integrated on 8th gen Pentium® Gold G5400, Celeron® G4900)

Optional Discrete Graphics Solutions

AMD® Radeon™ RX550 4GB 2DP 1HDMI Graphics Card

AMD® Radeon™ RX580 4GB FH PCIe x16*

AMD® Radeon™ RX580 8GB FH GDDR5*

AMD® Radeon™ R7 430 2GB VGA+DP Graphics Card

AMD® Radeon™ R7 430 2GB GDDR5 64bit 2DP

AMD® Radeon™ R7 430 2GB 2DP Graphics Card

NVIDIA® GeForce® GTX 1060 3GB Graphics Card

NVIDIA® GeForce® RTX 2080 8GB GDDR6*



Features

NVIDIA® GeForce® GTX 1080 8GB Graphics Card NVIDIA® Quadro® P620 2GB Graphics Card NVIDIA® Quadro® P400 2GB Graphics Card *Requires 500W chassis

Adapters and Cables

HP DisplayPort™ Cable
HP DisplayPort™ to DVI-D Adapter
HP DisplayPort™ to HDMI 4K Adapter
HP DisplayPort™ to VGA Adapter
HP USB-C™ to USB 3.0
HP USB to Serial Port Adapter

STORAGE

3.5 inch SATA Hard Disk Drives (HDD)

500GB 7200RPM 3.5in SATA HDD 1TB 7200RPM 3.5in SATA HDD 2TB 7200RPM 3.5in SATA HDD

2.5 inch SATA Hard Disk Drives (HDD)

500GB 7200RPM 2.5in SATA HDD

1TB 7200RPM 2.5in SATA HDD

2TB 5400RPM 2.5in SATA HDD

500GB 7200RPM 2.5in Self Encrypted OPAL2 SATA HDD

500GB 7200RPM 2.5in Self Encrypted Federal Information Processing Standard SATA HDD

2.5 inch SATA Solid State Hybrid Drives (SSHD)

500GB 5400RPM 2.5in SATA SSHD 1TB 5400RPM 2.5in SATA SSHD 2TB 5400RPM 2.5in SATA SSHD

128GB 2.5in SATA Three Layer Cell SSD

2.5 inch Solid State Drives (SSD)

256GB 2.5in SATA Three Layer Cell SSD
512GB 2.5in SATA Three Layer Cell SSD
256GB 2.5in SATA Self Encrypted OPAL2 Three Layer Cell SSD
512GB 2.5in SATA Self Encrypted OPAL2 Three Layer Cell SSD
256GB 2.5in SATA Self Encrypted Federal Information Processing Standard SSD
512GB 2.5in SATA Self Encrypted Federal Information Processing Standard SSD

M.2 PCIe NMVe Solid State Drives (SSD)

128GB M.2 2280 PCIe NVMe SSD 256GB M.2 2280 PCIe NVMe SSD



Features

512GB M.2 2280 PCIe NVMe SSD

128GB M.2 2280 PCIe NVMe Three Layer Cell SSD

256GB M.2 2280 PCIe NVMe Three Layer Cell SSD

512GB M.2 2280 PCIe NVMe Three Layer Cell SSD

1TB M.2 2280 PCIe NVMe Three Layer Cell SSD

256GB M.2 2280 PCIe NVMe Self Encrypted OPAL2 Three Layer Cell SSD

512GB M.2 2280 PCIe NVMe Self Encrypted OPAL2 Three Layer Cell SSD

Optical Disc Drives

HP 9.5mm Slim DVD-ROM Drive*
HP 9.5mm Slim DVD Writer Drive**
HP 9.5mm Slim Blu-Ray Writer Drive***

Media Card Reader

SD 4.0 with 5-in-1 Interface (Supports SD, SDXC, SDHC, UHS-I, UHS-II)

- * HD-DVD disks cannot be played on this drive. No support for DVD-RAM. Actual speeds may vary. Don't copy copyright-protected materials. Double Layer discs can store more data than single layer discs. Discs burned with this drive may not be compatible with many existing single-layer DVD drives and players.
- ** Don't copy copyright protected material. Note that DVD-RAM cannot read or write to 2.6GB Single Sided/5.2 GB Double Sided Version 1.0 media.
- ***Don't copy copyright protected material. With Blu-Ray, certain disc, digital connection, compatibility and/or performance issues may arise, and do not constitute defects in the product. Flawless playback on all systems is not guaranteed. In order for some Bluray titles to play, they may require a DVI or HDMI digital connection and your display may require HDCP support. HD-DVD movies cannot be played on this Workstation

NOTE: For hard drives and solid state drives, GB = 1 billion bytes. TB = 1 trillion bytes. Actual formatted capacity is less. Up to 36 GB (for Windows 10) of system disk is reserved for the system recovery software.

MEMORY

Integrated Intel® Graphics

DDR4-2666 (Transfer rates up to 2666 MT/s), 64 GB, 4 DIMM

Memory Configuration

4 GB (4 GB x 1)

8 GB (4 GB x 2)

8 GB (8 GB x 1)

16 GB (8 GB x 2)

16 GB (16 GB x 1)

32 GB (16 GB x 2)

32 GB (8 GB x 4)

64 GB (16 GB x 4)

NOTE: For systems configured with more than 3 GB of memory and a 32-bit operating system, all memory may not be available due to system resource requirements. Addressing memory above 4 GB requires a 64-bit operating system. Memory modules support data transfer rates up to 2666 MT/s; actual data rate is determined by the system's configured processor. See processor specifications for supported memory data rate.



HP EliteDesk 800 G4 Workstation Edition

QuickSpecs

Features

NOTE: All memory slots are customer accessible / upgradeable.



Features

NETWORKING/COMMUNICATIONS

Ethernet (RJ-45) Integrated

Intel® I219-LM Gigabit Network Connection LOM (standard)
Intel® Ethernet I210-T1 PCIe x1 Gb Network Interface Card (optional)

Wireless1

Intel® 9560 802.11AC 2x2 with Bluetooth® M.2 Combo Card vPro™
Intel® 9560 802.11AC 2x2 with Bluetooth® M.2 Combo Card non-vPro™
Realtek RTL8822BE 802.11ac 2x2 with Bluetooth® M.2 Combo Card
Realtek RTL8821CE 802.11ac 1x1 with Bluetooth® M.2 Combo Card

1. Wireless access point and Internet service required and not included. Availability of public wireless access points limited. The specifications for the 802.11ac WLAN are draft specifications and are not final. If the final specifications differ from the draft specifications, it may affect the ability of the system to communicate with other 802.11ac WLAN devices

KEYBOARDS AND POINTING DEVICES

Keyboards

HP USB Conferencing Keyboard

HP Wireless Collaboration Keyboard

HP USB and PS/2 Washable Keyboard

HP USB Smart Card (CCID) Keyboard

HP USB Business Slim Keyboard

HP USB Keyboard

HP PS/2 Business Slim Keyboard

HP PS/2 Keyboard

HP Wireless Business Slim Keyboard and Mouse

Mouse

HP PS/2 Mouse

HP USB Optical Mouse

HP USB Premium Mouse

HP USB 1000dpi Laser Mouse

HP USB and PS/2 Washable Mouse

Antimicrobial USB Mouse¹

HP USB Hardened Mouse¹

1. Not available in all regions



Features

SECURITY

Trusted Platform Module (TPM) 2.0 (Infineon SLB9670). Common Criteria EAL4+ Certified. FIPS 140-2 Level 2 Certified

Solenoid Lock & Intrusion Sensor

Support for chassis cable lock devices

Support for chassis padlocks devices

SATA port disablement (via BIOS)

Serial, USB enable/disable (via BIOS)

Intel® Identify Protection Technology (IPT)¹

Serial, parallel, USB enable/disable (via BIOS)

Optional USB Port Disable at factory (user configurable via BIOS)

Removable media write/boot control

Power-on password (via BIOS)

Setup password (via BIOS)

1. Models configured with Intel® Core™ processors have the ability to utilize advanced security protection for online transactions. IPT, used in conjunction with participating web sites, provides double identity authentication by adding a hardware component in addition to the usual user name and password. IPT is initialized through an HP Client Security module.

PORTS

I/O Ports - Standard

USB 2.0 2 including 1 fast charging (front);

2 including wake from S4/S5 (rear)

USB 3.1 Gen 1 2 rear

USB 3.1 Gen 2 2 front; 2 rear

USB Type-C[™] 3.1 Gen 2 1 front; 1 rear (option) Video 2 DisplayPort[™] 1.2 (rear)

1 Configurable video port (rear) (Choice of DisplayPort™ 1.2, HDMI™ 2.0, VGA, or USB

Type-C™ with alt mode display port or 15W output)

Audio 1 Headphone (front),

1 Universal Audio Jack with CTIA headset support (front));

1 Audio-out (rear), 1 Audio-in (rear)

Network Interface RJ45

I/O Ports – Optional

Serial (RS-232) 1 (rear) (optional) Serial (RS-232) and PS/2 (rear) (optional)

combination

I/O Ports - Internal Ports

Internal SATA storage connector(s) 4



Features

Internal SATA storage connector

(Data and Power)

N/A

Slots

M.2 PCIe (1) M.2 PCIe x1 2230 (for WLAN)

(2) M.2 PCIe x4 2280/2230 Combo (for storage)

PCI Express v3.0 x1 2
PCI Express v3.0 x16 (wired as x4) 1
PCI Express v3.0 x16 1

Bays

5.25" Half Height 1
9mm Slim Optical Disc Drive (ODD) 1
SD Card Reader 1
2.5" Internal Storage Drive 1
3.5" Internal Storage Drive 2

NOTE: The HP EliteDesk 800 G4 Workstation Edition can support a single graphics card up to 75W. When configured with dual graphics cards support is limited to 35W for each.



Features

SOFTWARE COMPONENTS AND APPLICATIONS WITH WINDOWS

BIOS

HP BIOSphere Gen4¹⁷
HP DriveLock & Automatic DriveLock
BIOS Update via Network
Master Boot Record Security
Power On Authentication
Secure Erase ¹⁸
Absolute Persistence Module¹⁹
Pre-boot Authentication

Software

HP Native Miracast Support¹⁵ HP Velocity HP ePrint Driver + JetAdvantage²⁰

HP Hotkey Support - CMIT

HP Recovery Manager

HP Wireless Wakeup

HP Jumpstart

HP Support Assistant²¹

HP Noise Cancellation Software

HP WorkWise³⁶

Buy Office (sold separately)

Manageability Features

HP Driver Packs²²

HP System Software Manager (SSM)

HP BIOS Config Utility (BCU)

HP Client Catalog

HP Manageability Integration Kit Gen2²³

Ivanti Management Suite²⁴

Client Security Software

HP Client Security Suite Gen425 including:

HP Security Manager²⁶ (including Credential Manager, HP Password Manager, HP Spare Key)

HP Device Access Manager

HP Power On Authentication

Microsoft Defender²⁷

Security Management

Secure Erase¹⁸

TPM 2.0 Embedded Security Chip shipped with Windows 10 (Common Criteria EAL4+ Certified) 31

SATA 0,1 port disablement (viaBIOS)

RAID configurations³²

Serial, USB enable/disable (viaBIOS)

Power-on password (viaBIOS)

Setup password (viaBIOS)

Support for chassis padlocks and cable lock devices

Integrated hood sensor

HP Sure Click³⁷

HP Sure Start Gen430

HP Sure Run³⁴

HP Sure Recover³⁵

15. Miracast is a wireless technology your Workstation can use to project your screen to TVs, projectors, and streaming



Features

- 17. HP BIOSphere Gen4 requires Intel® or AMD® 8th Gen processors. Features may vary depending on the platform and configurations.
- 18. For the methods outlined in the National Institute of Standards and Technology Special Publication 800-88 "Clear" sanitation method.
- 19. Absolute agent is shipped turned off, and will be activated when customers activate a purchased subscription. Subscriptions can be purchased for terms ranging multiple years. Service is limited, check with Absolute for availability outside the U.S. The Absolute Recovery Guarantee is a limited warranty. Certain conditions apply. For full details visit:
- http://www.absolute.com/company/legal/agreements/computrace-agreement. Data Delete is an optional service provided by Absolute Software. If utilized, the Recovery Guarantee is null and void. In order to use the Data Delete service, customers must first sign a Pre-Authorization Agreement and either obtain a PIN or purchase one or more RSA SecurID tokens from Absolute Software.
- 20. HP ePrint Driver requires an Internet connection to HP web-enabled printer and HP ePrint account registration (for a list of eligible printers, supported documents and image types and other HP ePrint details, see www.hp.com/go/eprintcenter). Print times and connection speeds may vary.
- 21. HP Support Assistant requires Windows and Internet access.
- 22. HP Driver Packs not preinstalled, however available for download at http://www.hp.com/go/clientmanagement.
- 23. HP Manageability Integration Kit can be downloaded from http://www.hp.com/go/clientmanagement.
- 24. Ivanti Management Suite subscription required.
- 25. HP Client Security Suite Gen4 requires Windows and Intel® or AMD® 8th generation processors.
- 26. HP Password Manager requires Internet Explorer or Chrome or FireFox. Some websites and applications may not be supported. User may need to enable or allow the add-on / extension in the internet browser.
- 27. Microsoft Defender Opt in and internet connection required for updates. Windows 10 required.
- 30. HP Sure Start Gen4 is available on HP Workstation products equipped with Intel® 8th generation processors
- 31. Firmware TPM is version 2.0. Hardware TPM is v1.2, which is a subset of the TPM 2.0 specification version v0.89 as implemented by Intel Platform Trust Technology (PTT).
- 32. RAID configuration is optional and does require a second hard drive.
- 34. HP Sure Run is available on HP Workstation products equipped with 8th generation Intel® or AMD® processors.
- 35. HP Sure Recover is available on HP Workstations with 8th generation Intel® or AMD® processors and requires an open, wired network connection. Not available on platforms with multiple internal storage drives, Intel® Optane™. You must back up important files, data, photos, videos, etc. before use to avoid loss of data.
- 36. HP WorkWise smartphone app is available as a free download on Google Play.
- 37. HP Sure Click is available on select HP platforms and supports Microsoft® Internet Explorer, Google Chrome, and Chromium™. Supported attachments include Microsoft Office (Word, Excel, PowerPoint) and PDF files in read only mode. Check http://h20195.www2.hp.com/v2/GetDocument.aspx?docname=4AA7-0922ENW for all compatible platforms as they become available.



Features

ENVIRONMENTAL & INDUSTRY

ENERGY STAR® certified models available

EPEAT® registered where applicable/supported. See http://www.epeat.net for registration status by country. Search keyword generator on HP's 3rd party option store for solar generator accessories at http://www.hp.com/go/options. Low halogen (chassis, all internal components and modules)¹

TAA compliant models available

1. External power supplies, power cords, cables and peripherals are not Low Halogen. Service parts obtained after purchase may not be Low Halogen.

UNIT ENVIRONMENT AND OPERATING CONDITIONS

General Unit Operating Guidelines

- Keep the computer away from excessive moisture, direct moisture and the extremes of heat and cold, to ensure that unit
 is operated within the specified operating range.
- Leave a 10.2 cm (4 in) clearance on all vented sides of the computer to permit the required airflow.
- Never restrict airflow into the computer by blocking any vents or air intakes.
- Do not stack computers on top of each other or place computers so near each other that they are subject to each other's re-circulated or preheated air.
- Occasionally clean the air vents on the front, back, and any other vented side of the computer. Lint, dust and other foreign matter can block the vents and limit the airflow.
- If the computer is to be operated within a separate enclosure, intake and exhaust ventilation must be provided on the enclosure, and the same operating guidelines listed above will still apply.

Temperature Range Operating: 50° to 95° F (10° to 35° C)¹

Non-operating: -22° to 140° F (-30° to 60° C)

Relative Humidity Operating: 10% to 90% (non-condensing at ambient)

Non-operating: 5% to 95% (non-condensing at ambient)

Maximum Altitude Operating: 5000m

(unpressurized) Non-operating: 50000ft (15240 m)

1. Operating temperature is de-rated 1.0 deg C per 300 m (1000 ft) to 3000 m (10,000 ft) above sea level, no direct sustained sunlight. Maximum rate of change is 10 deg C/Hr. The upper limit may be limited by the type and number of options installed.



Features

Environmental Data

Eco-Label Certifications & declarations	This product has received or is in the process of being certified to the following approvals and may be labeled with one or more of these marks: • IT ECO declaration • US ENERGY STAR® • EPEAT® Gold registered in the United States. See http://www.epeat.net for registration status in your country. EPEAT® registered where applicable. EPEAT® registration varies by country. See http://www.epeat.net for registration status by country. Search keyword <i>generator</i> on HP's 3 rd party option store for solar energy accessory at http://www.hp.com/go/options The configuration used for the Energy Consumption and Declared Noise Emissions data for the				
Energy Consumption (in accordance with US ENERGY STAR® test method)	Desktop model is based on a Typic 115VAC, 60Hz	ally Configured De	·	100VAC, 60Hz	
Normal Operation (Short	17.22 W	15.78		17.40 W	
idle) Normal Operation (Long idle)	16.51 W	15.22	2 W	16.42 W	
Sleep	1.38 W	1.36	W	1.39 W	
Off	0.77 W NOTE: Energy efficiency data lister	0.79		0.78 W	
	U.S. Environmental Protection Agency (EPA) ENERGY STAR® specifications for computers. If a model family does not offer ENERGY STAR® compliant configurations, then energy efficiency data listed is for a typically configured PC featuring a hard disk drive, a high efficiency power supply, and a Microsoft Windows® operating system.				
Heat Dissipation*	115VAC, 60Hz	230VAC,		100VAC, 60Hz	
Normal Operation (Short idle)	60 BTU/hr	54 BTI		59 BTU/hr	
Normal Operation (Long idle)	56 BTU/hr	52 BTU/hr		56 BTU/hr	
Sleep	5 BTU/hr	5 BTU		5 BTU/hr	
Off	3 BTU/hr	3 BTU/hr		3 BTU/hr	
	NOTE: Heat dissipation is calculated based on the measured watts, assuming the service level is attained for one hour.				
Declared Noise	Sound Power		Sound Pressure		
Emissions (in accordance with ISO 7779 and ISO 9296)	(L _{WAd} , bels)		(L _{pAm} , decibels)		
Typically Configured – Idle	3.3		24		
Fixed Disk – Random writes	3.3		23		
Longevity and Upgrading	This product can be upgraded, possibly extending its useful life by several years. Upgradeable features and/or components contained in the product may include: Spare parts are available throughout the warranty period and or for up to "5" years after the end of				
	production.	- •			
Batteries	This battery(s) in this product comply with EU Directive 2006/66/EC				
	Batteries used in the product do no	ot contain:			



Features

	Mercury greater the1ppm by weight Cadmium greater than 20ppm by weight						
	Caumium greater than zoppm by weight						
	Rattery size	Battery size: CR2032 (coin cell)					
	Battery type: Lithium						
Additional Information	• This product is in compliance with the Restrictions of Hazardous Substances (RoHS) directive -						
	2011/65/EC.						
	• This HP product is designed to comply with the Waste Electrical and Electronic Equipment (WEEE)						
	Directive – 2002/96/EC.						
	• This product is in compliance with California Proposition 65 (State of California; Safe Drinking Water						
	and Toxic Enforcement Act of 1986).						
	• This product is in compliance with the IEEE 1680 (EPEAT) standard at the <gold> level in the U.S.</gold>						
	See http://www.epeat.net for registration status by country. Search keyword generator on HP's 3rd party option store for solar generator accessories at http://www.hp.com/go/options						
		 Plastics parts weighing over 25 grams used in the product are marked per ISO11469 and ISO1043. This product contains 0% post-consumer recycled plastic (by wt.) 					
		ct is 95.1% recycle-able when properly disposed of at end	of life.				
Packaging Materials	External:	PAPER/Corrugated	145 g				
	Internal:	PLASTIC/EPE (Expanded Polyethylene)	288 g				
		PLASTIC/Polyethylene low density	30 g				
Material Usage	This product	does not contain any of the following substances in exces					
i lateriat osage	the HP General Specification for the Environment at						
		hp.com/hpinfo/globalcitizenship/environment/pdf/gse.pd	f):				
	• Asbestos						
	Certain Azo Colorants						
	Certain Brominated Flame Retardants – may not be used as flame retardants in plastics						
	 Cadmium Chlorinated Hydrocarbons Chlorinated Paraffins Formaldehyde Halogenated Diphenyl Methanes Lead carbonates and sulfates 						
	• Lead and Lead compounds						
	Mercuric Oxide Batteries						
	Nickel – finishes must not be used on the external surface designed to be frequently handled or						
	carried by the user.						
	Ozone Depleting Substances						
	Polybrominated Biphenyls (PBBs)						
	Polybrominated Biphenyl Ethers (PBBEs)						
	Polybrominated Biphenyl Oxides (PBBOs)						
	Polychlorinated Biphenyl (PCB) Polychlorinated Toych anyle (PCT)						
	Polychlorinated Terphenyls (PCT) Polyminul Chloride (PVC) - except for wires and sables, and sortain retail packaging has been						
	• Polyvinyl Chloride (PVC) — except for wires and cables, and certain retail packaging has been voluntarily removed from most applications.						
	• Radioactive Substances						
	Tributyl Tin (TBT), Triphenyl Tin (TPT), Tributyl Tin Oxide (TBTO)						
	1 Thoutyt III	1(151), implicitly thin (11-1), imputy thin oxide (1510)					



Features

Packaging Usage HP follows these guidelines to decrease the environmental impact of product packaging: • Eliminate the use of heavy metals such as lead, chromium, mercury and cadmium in packaging materials. • Eliminate the use of ozone-depleting substances (ODS) in packaging materials. • Design packaging materials for ease of disassembly. Maximize the use of post-consumer recycled content materials in packaging materials. Use readily recyclable packaging materials such as paper and corrugated materials. Reduce size and weight of packages to improve transportation fuel efficiency. Plastic packaging materials are marked according to ISO 11469 and DIN 6120 standards. End-of-life Management HP Inc. offers end-of-life HP product return and recycling programs in many geographic areas. To and Recycling recycle your product, please go to: http://www.hp.com/go/reuse-recycle or contact your nearest HP sales office. Products returned to HP will be recycled, recovered or disposed of in a responsible manner. The EU WEEE directive (2002/95/EC) requires manufacturers to provide treatment information for each product type for use by treatment facilities. This information (product disassembly instructions) is posted on the Hewlett Packard web site at: http://www.hp.com/go/recyclers. These instructions may be used by recyclers and other WEEE treatment facilities as well as HP OEM customers who integrate and re-sell HP equipment. **Global Citizenship Report** http://www.hp.com/hpinfo/globalcitizenship/gcreport/index.html **Eco-label certifications** http://www8.hp.com/us/en/hp-information/environment/ecolabels.html ISO 14001 certificates: http://www.hp.com/hpinfo/qlobalcitizenship/environment/pdf/PC_GBU_Product_Design_ISO_14K_ Certificate.pdf and

SERVICE AND SUPPORT

On-site Warranty¹⁵: Three-year (3-3-3) limited warranty delivers three years of on-site, next business day¹⁶ service for parts and labor and includes free support 24 x 7¹⁷. Three-year onsite and labor are not available in all countries. Service offers terms up to 5 years by choosing an optional HP Care Pack. To choose the right level of service for your HP product, visit HP Care Pack Central: http://www.hp.com/go/cpc.¹⁸

http://www.hp.com/hpinfo/globalcitizenship/environment/pdf/cert.pdf

- 15. Terms and conditions may vary by country. Certain restrictions and exclusions apply. Other warranty variations may be offered in your region.
- 16. On-site service may be provided pursuant to a service contract between HP and an authorized HP third-party provider, and is not available in certain countries. Global service response times are based on commercially reasonable best effort and may vary by country.
- 17. Technical telephone support applies only to HP-configured and third-party HP qualified hardware and software. Toll-free calling and 24 x 7 support may not be available in some countries.
- 18. Service levels and response times for HP Care Packs may vary depending on your geographic location. Service starts on date of hardware purchase. Restrictions and limitations apply. For details, visit www.hp.com/go/cpc. HP services are governed by the applicable HP terms and conditions of service provided or indicated to Customer at the time of purchase. Customer may have additional statutory rights according to applicable local laws, and such rights are not in any way affected by the HP terms and conditions of service or the HP Limited Warranty provided with your HP Product.



Features

CERTIFICATION AND COMPLIANCE

Energy Efficiency Compliance

ENERGY STAR® certified; EPEAT® Gold 19

19. EPEAT® registered where applicable. EPEAT registration varies by country. See http://www.epeat.net for registration status by country. Search keyword generator on HP's 3rd party option store for solar generator accessories at http://www.hp.com/go/options.



Technical Specifications

GRAPHICS

VGA Controller	Integrated			
	Multimode capable; supports HDCP, Display Port Audio (2 streams), HBR2 link rates and Multi-			
DisplayPort™ 1.2	Stream Technology for a maximum of 3 displays connected to any output controlled by Intel®			
	Graphics			
	Supports HDMI 2.0a features			
HDMI (optional)	Supports HDCP 2.2			
-	Supports BT2020 and HDR playback (7th Gen processors only)			
VGA (optional)	VGA ouput			
USB-C™ DP Alt Mode	DisplayPort over the optional USB-C™ module			
(optional)				
	The actual amount of maximum graphics memory can be >4GB. System memory is allocated for			
Memory	graphics as needed using Intel's Dynamic Video Memory Technology (DVMT), to provide an			
	optimal balance between graphics and system memory use.			
Maximum Color Depth	up to 10 bits/color			
	HEVC 10b Enc/Dec HW			
	VP9 10b Dec HW			
Graphics/Video API Support	HDR			
	Rec. 2020			
	DX12			
	640x480 60 Hz640x480 67Hz			
	640x480 72Hz			
	640x480 75Hz			
	720x400 70Hz			
	800x600 60Hz			
	800x600 75Hz			
	1024x768 60Hz			
34" UHD Supported	••			
Resolutions and Refresh	1280x960 60Hz			
Rates. Other resolutions	1280x720 60Hz			
may also work.	1280x1024 60Hz			
	1280x1024 75Hz			
	1440x900 60Hz			
	1440x900 75Hz			
	1680x1050 60Hz			
	1920x1080 60Hz			
	3440x1440 60Hz (Native Resolution)			
	3440x1440 30Hz			

NVIDIA® GeForce® GTX 1060 3 GB Graphics Card

 Engine Clock
 1506 MHz

 Memory Clock
 4004 MHz

 Memory Size(width)
 3 GB(192-bit)

 Memory Type
 128M x 32 GDDR5

 Max. Resolution(DVI)
 2560x1600@60Hz

 Max. Resolution(HDMI)
 4096x2160@60Hz

 Max. Resolution(DP)
 5120x3200@60Hz

Multi Display Support 4 displays



Technical Specifications

HDCP Compliance Yes

Rear I/O connectors(bracket) DVI-D+HDMI+DPx3

Cooling(active/passive) Active fan-sink (Active cooling with dynamic speed)

Total power consumption(W) <120W

PCB form-factor with bracket ATX (Full height) PCB with ATX dual slot bracket

NVIDIA® GeForce® GTX 1080 8GB Graphics Card

Engine Clock Base 1607 MHz/ Boost 1733 MHz

 Memory Clock
 10Gbps

 Memory Size(width)
 8 GB (256-bit)

 Memory Type
 256M x 32 GDDR5X

 Max. Resolution(DVI)
 2560x1600@60Hz

 Max. Resolution(HDMI)
 4096x2160@60Hz

 Max. Resolution(DP)
 5120x3200@60Hz

Multi Display Support 4 displays

HDCP Compliance Yes

Rear I/O connectors(bracket) DVI-D + HDMI + DP + DP + DP

Cooling(active/passive) Active fan-sink (Active cooling with dynamic speed)

Total power consumption(W) <180W

PCB form-factor with bracket ATX (Full height) PCB with ATX dual slot bracket

AMD® Radeon™ RX550 4 GB FH PCIe x16

Engine Clock 1183MHz

Memory Clock 7 Gbps

Memory Size(width) 4 GB(128-bit)

Memory Type GDDR5

 Max. Resolution(HDMI)
 4096x2160 @ 60Hz

 Max. Resolution(DP)
 5120x2880 @ 60Hz

Multi Display Support 3 displays

HDCP Compliance Yes

Rear I/O connectors(bracket) HDMI, DPx2

Cooling(active/passive) Active fan-sink (Active cooling with dynamic speed)

Total power consumption(W) <62W

PCB form-factor with bracket ATX (Full height) PCB with ATX single slot bracket

AMD® Radeon™ RX580 4 GB FH PCIe x16

Engine Clock 1266 MHz **Memory Clock** 8qbs

 Memory Size(width)
 4 GB (256-bit)

 Memory Type
 128M x 32 GDDR5

 Max. Resolution(HDMI)
 4096x2160@60Hz

 Max. Resolution(DP)
 5120x3200@60Hz

Multi Display Support 4 displays



Technical Specifications

HDCP Compliance Yes

Rear I/O connectors(bracket) DP*3 + HDMI

Cooling(active/passive) Active fan-sink (Active cooling with dynamic speed)

Total power consumption(W) <150W

PCB form-factor with bracket ATX (Full height) PCB with ATX dual slot bracket

NVIDIA® Quadro® P400 2GB Graphics Card

 Engine Clock
 1252 MHz

 Memory Clock
 2000 MHz

 Memory Size(width)
 2GB (64-bit)

 Memory Type
 256M x 32 GDDR5

 Max. Resolution(DP)
 5120x32880@60Hz

Multi Display Support 3 displays
HDCP Compliance Yes
Rear I/O connectors(bracket) mDPx3

Cooling(active/passive) Active fan-sink (Active cooling with dynamic speed)

Total power consumption(W) <30W

PCB form-factor with bracket LP PCB with LP bracket

AMD® Radeon™ R7 430 2GB VGA+DP Graphics Card

Engine Clock780 MHzMemory Clock1100 MHzMemory Size(width)2GB(128-bit)Memory Type128M x 32 GDDR5Max. Resolution(HDMI)2048x1536

Max. Resolution(DP) 4096x2160@60Hz

Multi Display Support 2 displays
HDCP Compliance Yes

Rear I/O connectors(bracket) VGA+DP

Cooling(active/passive) Active fan-sink (Active cooling with dynamic speed)

Total power consumption(W) <50W

PCB form-factor with bracket LP PCB with FH/LP bracket

AMD® Radeon™ R7 430 2GB 2DP Graphics Card

 Engine Clock
 780 MHz

 Memory Clock
 1100 MHz

 Memory Size(width)
 2GB(128-bit)

 Memory Type
 128M x 32 GDDR5

 Max. Resolution(DP)
 4096x2160@60Hz

Multi Display Support 2 displays
HDCP Compliance yes

Rear I/O connectors(bracket) 2DP

Cooling(active/passive) Active fan-sink(Active cooling with dynamic speed)



Technical Specifications

Total power consumption(W) <50W

PCB form-factor with bracket LP PCB with FH/LP bracket



Technical Specifications

STORAGE

500 GB 7200RPM 3.5in SATA HDD

Capacity500 GBRotational Speed7,200 rpmInterfaceSATA 6.0 Gb/s

Buffer Size 16 MB

 Logical Blocks
 976,773,168

 Seek Time
 11 ms (Average)

 Height
 1 in/2.54 cm

Media diameter: 3.5 in/8.89 cm

Width Physical size: 4 in/10.2 cm
Operating Temperature 41° to 131° F (5° to 55° C)

NOTE: For hard drives and solid state drives, GB = 1 billion bytes. TB = 1 trillion bytes. Actual formatted capacity is less. Up to 36 GB (for Windows 10) of system disk is reserved for the system recovery software.

1 TB 7200RPM 3.5in SATA HDD

Capacity 1TB

Rotational Speed7,200 rpmInterfaceSATA 6 Gb/sBuffer Size32 MB

 Logical Blocks
 1,953,525,168

 Seek Time
 11 ms (Average)

 Height
 1 in/2.54 cm

Media diameter: 3.5 in/8.89 cm

Width (nominal) Physical size: 4 in/10.2 cm
Operating Temperature 41° to 131° F (5° to 55° C)

NOTE: For hard drives and solid state drives, GB = 1 billion bytes. TB = 1 trillion bytes. Actual formatted capacity is less. Up to 36 GB (for Windows 10) of system disk is reserved for the system recovery software.

2 TB 7200RPM 3.5in SATA HDD

Capacity2 TBRotational Speed7,200 rpmInterfaceSATA 6 Gb/sBuffer Size64 MB

 Logical Blocks
 1,953,525,168

 Seek Time
 11 ms (Average)

 Height
 1.028 in/26.11 mm

 Width (nominal)
 4.0 in/101.6 mm



Technical Specifications

Operating Temperature 41° to 131° F (5° to 55° C)

NOTE: For hard drives and solid state drives, GB = 1 billion bytes. TB = 1 trillion bytes. Actual formatted capacity is less. Up to 36 GB (for Windows 10) of system disk is reserved for the system recovery software.

500 GB 7200RPM 2.5in SATA HDD

Capacity500 GBRotational Speed7,200 rpmInterfaceSATA 6 Gb/sBuffer Size16 MB

Logical Blocks 976,773,168
Seek Time 12 ms (Average)

Height0.267 in/6.8 mm (nominal)Width (nominal)2.75 in/70 mm (nominal)Operating Temperature41° to 131° F (5° to 55° C)

NOTE: For hard drives and solid state drives, GB = 1 billion bytes. TB = 1 trillion bytes. Actual formatted capacity is less. Up to 36 GB (for Windows 10) of system disk is reserved for the system recovery software.

1 TB 7200RPM 2.5in SATA HDD

Capacity 1 TB

Rotational Speed 7,200 rpm **Interface** SATA 6 Gb/s **Buffer Size** 32 MB

Logical Blocks 1,953,525,168 **Seek Time** 12 ms (Average)

Height0.374 in/9.5 mm (nominal)Width (nominal)2.75 in/70 mm (nominal)Operating Temperature41° to 131° F (5° to 55° C)

NOTE: For hard drives and solid state drives, GB = 1 billion bytes. TB = 1 trillion bytes. Actual formatted capacity is less. Up to 36 GB (for Windows 10) of system disk is reserved for the system recovery software.

2 TB 5400RPM 2.5in SATA HDD

Capacity 2TB

Rotational Speed 5,400 rpm Interface SATA 6 Gb/s Buffer Size 128MB

Logical Blocks 3,907,050,336 **Seek Time** 12 ms (Average)



Technical Specifications

Height0.374 in/9.5 mm (nominal)Width (nominal)2.75 in/70 mm (nominal)Operating Temperature41° to 131° F (5° to 55° C)

NOTE: For hard drives and solid state drives, GB = 1 billion bytes. TB = 1 trillion bytes. Actual formatted capacity is less. Up to 36 GB (for Windows 10) of system disk is reserved for the system recovery software.

500 GB 7200RPM 2.5in Self Encrypted OPAL2 SATA HDD

Capacity 500 GB

Architecture Self-Encrypting (SED) Solid State Drive with SATA interface

InterfaceSATA 6 Gb/sBuffer Size32 MBLogical Blocks976,773,168

Seek Time 12 ms (Average)

 Height
 0.267 in/6.8 mm (nominal)

 Width
 2.75 in/70 mm (nominal)

 Operating Temperature
 41° to 131° F (5° to 55° C)

NOTE: For hard drives and solid state drives, GB = 1 billion bytes. TB = 1 trillion bytes. Actual formatted capacity is less. Up to 36 GB (for Windows 10) of system disk is reserved for the system recovery software.

500 GB 7200RPM 2.5in Self Encrypted Federal Information Processing Standard SATA HDD

Capacity 500 GB

Architecture Self-Encrypting (SED) Solid State Drive with SATA interface

InterfaceSATA 6 Gb/sBuffer Size32 MBLogical Blocks976,773,168Seek Time12 ms (Average)

 Height
 0.267 in/6.8 mm (nominal)

 Width
 2.75 in/70 mm (nominal)

 Operating Temperature
 41° to 131° F (5° to 55° C)

NOTE: For hard drives and solid state drives, GB = 1 billion bytes. TB = 1 trillion bytes. Actual formatted capacity is less. Up to 36 GB (for Windows 10) of system disk is reserved for the system recovery software.

500 GB 5400RPM 2.5in SATA SSHD

Capacity 500 GB
Rotational Speed 5,400 rpm

Drive Type Solid State Hybrid Drive (SSHD) technology with NAND Flash

Interface SATA 6 Gb/s



Technical Specifications

Buffer Size64 MBNAND Flash8GB

Seek Time 12 ms (Average)

 Height
 0.267 in/6.8 mm (nominal)

 Width
 2.75 in/70 mm (nominal)

 Operating Temperature
 41° to 131° F (5° to 55° C)

NOTE: For hard drives and solid state drives, GB = 1 billion bytes. TB = 1 trillion bytes. Actual formatted capacity is less. Up to 36 GB (for Windows 10) of system disk is reserved for the system recovery software.

1 TB 5400RPM 2.5in SATA SSHD

Capacity 1 TB
Rotational Speed 5,400 rpm

Drive Type Solid State Hybrid Drive (SSHD) technology with NAND Flash

InterfaceSATA 6 Gb/sBuffer Size64 MBNAND Flash8GB

Seek Time 12 ms (Average)

Height0.374 in/9.5 mm (nominal)Width2.75 in/70 mm (nominal)Operating Temperature41° to 131° F (5° to 55° C)



Technical Specifications

128 GB 2.5in SATA Three Layer Cell SSD

Drive Weight <50g
Capacity 128 GB
Height 7mm
Length 100.45mm
Width 69.85mm
Interface SATA 3.0 (6Gb/s)

Performance Up to Random Read/Write = 70K/40K IOPS

Maximum Sequential ReadUp to 530MB/sMaximum Sequential WriteUp to 380MB/sLogical Blocks250,069,680

Operating Temperature 0° to 70°C (32° to 158°F) [ambient temp]

Features DIPM; TRIM

NOTE: For hard drives and solid state drives, GB = 1 billion bytes. TB = 1 trillion bytes. Actual formatted capacity is less. Up to 36 GB (for Windows 10) of system disk is reserved for the system recovery software.

256 GB 2.5in SATA Three Layer Cell SSD

Drive Weight<62g</td>Capacity256GBHeight7mmLength100.45mmWidth69.85mmInterfaceSATA 3.0 (6Gb/s)

Performance Up to Random Read/Write = 55K/68K IOPS

Maximum Sequential ReadUp to 530MB/sMaximum Sequential WriteUp to 450MB/sLogical Blocks500,118,192

Operating Temperature 0° to 70°C (32° to 158°F) [ambient temp]

Features DIPM; TRIM



Technical Specifications

512GB 2.5in SATA Three Layer Cell SSD

Drive Weight<50g</td>Capacity512 GBHeight7mmLength100.45mmWidth69.85mmInterfaceSATA 3.0 (6Gb/s)

Performance Up to Random Read/Write = 92K/83K IOPS

Maximum Sequential ReadUp to 530MB/sMaximum Sequential WriteUp to 500MB/sLogical Blocks1,000,215,216

Operating Temperature 0° to 70°C (32° to 158°F) [ambient temp]

Features DIPM; TRIM

NOTE: For hard drives and solid state drives, GB = 1 billion bytes. TB = 1 trillion bytes. Actual formatted capacity is less. Up to 36 GB (for Windows 10) of system disk is reserved for the system recovery software.

256 GB 2.5in SATA Self Encrypted OPAL2 Three Layer Cell SSD

Drive Weight <50g
Capacity 256 GB
Height 7mm
Length 100.45mm
Width 69.85mm
Interface SATA 3.0 (6Gb/s)

Performance Up to Random Read/Write = 55K/80K IOPS

Maximum Sequential ReadUp to 530MB/sMaximum Sequential WriteUp to 500MB/sLogical Blocks500,118,192

Operating Temperature0° to 70°C (32° to 158°F) [ambient temp] **Features**DIPM; TRIM; TCG-OPAL2.0 security

Technical Specifications

512 GB 2.5in SATA Self Encrypted OPAL2 Three Layer Cell SSD

Drive Weight<50g</td>Capacity512 GBHeight7mmLength100.45mmWidth69.85mmInterfaceSATA 3.0 (6Gb/s)

Performance Up to Random Read/Write = 92K/83K IOPS

Maximum Sequential ReadUp to 530MB/sMaximum Sequential WriteUp to 500MB/sLogical Blocks1,000,215,216

Operating Temperature0° to 70°C (32° to 158°F) [ambient temp] **Features**DIPM; TRIM; TCG-OPAL2.0 security

NOTE: For hard drives and solid state drives, GB = 1 billion bytes. TB = 1 trillion bytes. Actual formatted capacity is less. Up to 36 GB (for Windows 10) of system disk is reserved for the system recovery software.

256 GB 2.5in SATA Self Encrypted Federal Information Processing Standard SSD

Drive Weight<40g</td>Capacity256 GBHeight7mmLength100.45mmWidth69.85mmInterfaceSATA 3.0 (6Gb/s)

Performance Up to Random Read/Write = 55K/83K IOPS

Maximum Sequential ReadUp to 530MB/sMaximum Sequential WriteUp to 500MB/sLogical Blocks500,118,192

Operating Temperature 0° to 70°C (32° to 158°F) [ambient temp]

Features DIPM; TRIM; FIPS 140-2 security

Technical Specifications

512 GB 2.5in SATA Self Encrypted Federal Information Processing Standard SSD

Drive Weight<45g</td>Capacity512 GBHeight7mmLength100.45mmWidth69.85mmInterfaceSATA 3.0 (6Gb/s)

Performance Up to Random Read/Write = 92K/83K IOPS

Maximum Sequential ReadUp to 530MB/sMaximum Sequential WriteUp to 500MB/sLogical Blocks1,000,215,216

Operating Temperature 0° to 70°C (32° to 158°F) [ambient temp]

Features DIPM; TRIM; FIPS 140-2 security

NOTE: For hard drives and solid state drives, GB = 1 billion bytes. TB = 1 trillion bytes. Actual formatted capacity is less. Up to 36 GB (for Windows 10) of system disk is reserved for the system recovery software.

128 GB M.2 2280 PCIe NVMe SSD

Drive Weight < 10g
Capacity 128GB
Height 2.38mm
Length 80mm
Width 22mm
Interface PCIE Gen3

Performance Up to Random Read/Write = 60K/50K IOPS

Maximum Sequential ReadUp to 1400MB/sMaximum Sequential WriteUp to 395MB/sLogical Blocks250,069,680

Operating Temperature 0° to 70°C (32° to 158°F) [ambient temp]

Features APST; ASPM L1.2; NVME spec 1.2

Technical Specifications

256 GB M.2 2280 PCIe NVMe SSD

Drive Weight < 10g
Capacity 256GB
Height 2.38mm
Length 80mm
Width 22mm
Interface PCIE Gen3

Performance Up to Random Read/Write = 120K/170K IOPS

Maximum Sequential ReadUp to 1600MB/sMaximum Sequential WriteUp to 780MB/sLogical Blocks500,118,192

Operating Temperature 0° to 70°C (32° to 158°F) [ambient temp] **Features** APST; ASPM L1.2; NVME spec 1.2

NOTE: For hard drives and solid state drives, GB = 1 billion bytes. TB = 1 trillion bytes. Actual formatted capacity is less. Up to 36 GB (for Windows 10) of system disk is reserved for the system recovery software.

512 GB M.2 2280 PCIe NVMe SSD

Drive Weight < 10g
Capacity 512GB
Height 2.38mm
Length 80mm
Width 22mm
Interface PCIE Gen3

Performance Up to Random Read/Write = 200K/180K IOPS

Maximum Sequential ReadUp to 1600MB/sMaximum Sequential WriteUp to 860MB/sLogical Blocks1,000,215,216

Operating Temperature 0° to 70°C (32° to 158°F) [ambient temp]

Features APST; ASPM L1.2; NVME spec 1.2



Technical Specifications

128 GB M.2 2280 PCIe NVMe Three Layer Cell SSD

Drive Weight < 10g
Capacity 128GB
Height 2.38mm
Length 80mm
Width 22mm
Interface PCIE Gen3x4

Performance Up to Random Read/Write = 140K/40K IOPS

Maximum Sequential ReadUp to 2800MB/sMaximum Sequential WriteUp to 600MB/sLogical Blocks250,069,680

Operating Temperature 0° to 70°C (32° to 158°F) [ambient temp] **Features** APST; ASPM L1.2; NVME spec 1.2

NOTE: For hard drives and solid state drives, GB = 1 billion bytes. TB = 1 trillion bytes. Actual formatted capacity is less. Up to 36 GB (for Windows 10) of system disk is reserved for the system recovery software.

256 GB M.2 2280 PCIe NVMe Three Layer Cell SSD

Drive Weight < 10g
Capacity 256GB
Height 2.38mm
Length 80mm
Width 22mm
Interface PCIE Gen3x4

Performance Up to Random Read/Write = 150K/180K IOPS

Maximum Sequential ReadUp to 2700MB/sMaximum Sequential WriteUp to 1000MB/sLogical Blocks500,118,192

Operating Temperature 0° to 70°C (32° to 158°F) [ambient temp]

Features APST; ASPM L1.2; NVME spec 1.2

Technical Specifications

512 GB M.2 2280 PCIe NVMe Three Layer Cell SSD

Drive Weight< 10g</th>Capacity512GBHeight2.38mmLength80mmWidth22mmInterfacePCIE Gen3x4

Performance Up to Random Read/Write = 270K/235K IOPS

Maximum Sequential ReadUp to 2900MB/sMaximum Sequential WriteUp to 1100MB/sLogical Blocks1,000,215,216

Operating Temperature 0° to 70°C (32° to 158°F) [ambient temp] **Features** APST; ASPM L1.2; NVME spec 1.2

NOTE: For hard drives and solid state drives, GB = 1 billion bytes. TB = 1 trillion bytes. Actual formatted capacity is less. Up to 36 GB (for Windows 10) of system disk is reserved for the system recovery software.

1 TB M.2 2280 PCIe NVMe Three Layer Cell SSD

Drive Weight < 10g
Capacity 1TB
Height 2.38mm
Length 80mm
Width 22mm
Interface PCIE Gen3x4

Performance Up to Random Read/Write = 290K/240K IOPS

Maximum Sequential ReadUp to 2900MB/sMaximum Sequential WriteUp to 2100MB/sLogical Blocks2,000,409,264

Operating Temperature 0° to 70°C (32° to 158°F) [ambient temp]

Features APST; ASPM L1.2; NVME spec 1.2

Technical Specifications

256 GB M.2 2280 PCIe NVMe Self Encrypted OPAL2 Three Layer Cell SSD

Drive Weight< 10g</th>Capacity256GBHeight2.38mmLength80mmWidth22mmInterfacePCIE Gen3x4

Performance Up to Random Read/Write = 150K/180K IOPS

Maximum Sequential ReadUp to 2700MB/sMaximum Sequential WriteUp to 1000MB/sLogical Blocks500,118,192

Operating Temperature 0° to 70°C (32° to 158°F) [ambient temp]

Features APST; ASPM L1.2; NVME spec 1.2; TCG-OPAL2 security

NOTE: For hard drives and solid state drives, GB = 1 billion bytes. TB = 1 trillion bytes. Actual formatted capacity is less. Up to 36 GB (for Windows 10) of system disk is reserved for the system recovery software.

512 GB M.2 2280 PCIe NVMe Self Encrypted OPAL2 Three Layer Cell SSD

Drive Weight< 10g</th>Capacity512 GBHeight2.38mmLength80mmWidth22mmInterfacePCIE Gen3x4

Performance Up to Random Read/Write = 270K/235K IOPS

Maximum Sequential ReadUp to 2900MB/sMaximum Sequential WriteUp to 1100MB/sLogical Blocks1,000,215,216

Operating Temperature 0° to 70°C (32° to 158°F) [ambient temp]

Features APST; ASPM L1.2; NVME spec 1.2; TCG-OPAL2 security

Technical Specifications

HP 9.5mm Slim DVD-ROM Drive

Height 9.5 mm height

Orientation Either horizontal or vertical

Interface type SATA/ATAPI

Dimensions (W x H x D) 5.04 x 0.37 x 5.0 in (128 x 9.5 x 127 mm) without bezel

Weight (max) Up to 0.31 lb (140g) without bezel

Read Speeds DVD+R/-R/+RW/

> -RW/+R DL /-R DL Up to 8X DVD-ROM Up to 8X CD-ROM, CD-R Up to 24X CD-RW Up to 24X

Access time

(typical reads, including

settling)

Random: DVD-ROM: 170 ms (typical), CD-ROM: 170 ms (typical) Full stroke: DVD-ROM: 320 ms (typical), CD-ROM: 320 ms (typical)

Power Source Slimline SATA DC power receptacle

> DC Power Requirement 5 VDC ± 5%-100 mV ripple p-p DC Current 5 VDC (< 1000 mA typical, 1600 mA maximum)

Environmental conditions (operating - non-condensing) Temperature 41° to 122° F (5° to 50° C)

Relative Humidity 10% to 80%

Maximum Wet Bulb Temperature 84° F (29° C)

HP 9.5mm Slim DVD Writer Drive

Height 9.5 mm height

Orientation Either horizontal or vertical

Interface type SATA/ATAPI

Disc recording capacity Up to 8.5 GB DL or 4.7 GB standard

Dimensions (W x H x D) 5.04 x 0.37 x 5.0 in (128 x 9.5 x 127 mm) without bezel

Weight (max) 0.31 lb (140 g) DVD-R DL - Up to 6X **Read Speeds**

> DVD+R - Up to 8X DVD+RW - Up to 8X DVD+R DL - Up to 6X DVD-R - Up to 8X DVD-RW - Up to 6X CD-R - Up to 24X CD-RW - Up to 10X

DVD-RW, DVD+RW - Up to 8X DVD-R DL, DVD+R DL - Up to 8X DVD+R, DVD-R - Up to 8X DVD-ROM DL, DVD-ROM - Up to 8X

CD-ROM, CD-R - Up to 24X CD-RW - Up to 24X

Access time

Random DVD-ROM: 170 ms (typical), CD-ROM: 170 ms (typical) (typical reads, including Full Stroke DVD-ROM: 320 ms (typical), CD-ROM: 320 ms (typical)

settling) Stop Time 6 seconds (typical)

Source Slimline SATA DC power receptacle **Power**

DC Power Requirement 5 VDC ± 5%-100 mV ripple p-p



Technical Specifications

DC Current 5 VDC (< 1000 mA typical, 1600 mA maximum)

Environmental conditions (operating - non-condensing)

Temperature 41° to 122° F (5° to 50° C)

Relative Humidity 10% to 80%

Maximum Wet Bulb Temperature 84° F (29° C)

HP 9.5mm Slim Blu-Ray Writer Drive

Height 9.5 mm height

Orientation Either horizontal or vertical

Interface type SATA/ATAPI

Disc recording capacityUp to 128 GB QL, 100 GB TL, 50 GB DL or 25 GB standard SL **Dimensions (W x H x D)**5.04 x 0.37 x 5.0 in (128 x 9.5 x 127 mm) without bezel

Weight (max) 0.29 lb (132 g)

BD-R Up to 4X
BD-RE Up to 2X
BD-R Up to 6X
BD-RE Up to 2X
DVD-R Up to 8X
DVD-RW Up to 6X
DVD+R Up to 8X
DVD+RW Up to 8X
DVD+RW Up to 8X
DVD-RW Up to 5X
CD-RAM Up to 5X
CD-R Up to 24X

Write Speeds CD-RW Up to 10X
Read Speeds BD-R Up to 6X
BD-RE Up to 4X

BD-ROM Up to 6X
BD-R Up to 6X
BD-RE Up to 6X
DVD-ROM Up to 8X
DVD-R Up to 8X
DVD-RW Up to 8X
DVD-RW Up to 8X
DVD+R Up to 8X
DVD+RW Up to 8X
BVD+RW Up to 8X
BDMV (AACS Compliant

Disc)

Up to 6x/2x (Read/Play) DVD-RAM Up to 5x DVD-Video (CSS Compliant Disc)

Up to 8x/4x (Read/Play) CD-R/RW/ROM Up to 24x

CD-DA (DAE) Up to 24X/10X (Read/Play)

Access time

Random BD-ROM: 205 ms (typical), DVD-ROM: 185 ms (typical), CD-ROM: 165 ms (typical)

(typical reads, including settling)

Full Stroke BD-ROM: 350 ms (typical), DVD-ROM: 345 ms (typical),

CD-ROM: 340 ms (typical)

Power Source Slimline SATA DC power receptacle

DC Power Requirement 5 VDC ± 5%-100 mV ripple p-p DC Current 5 VDC -1200 mA typical, 2000 mA maximum



HP EliteDesk 800 G4 Workstation Edition

Technical Specifications

Environmental conditions (operating - non-condensing)

Temperature 41° to 122° F (5° to 50° C)

Relative Humidity 10% to 80%

Maximum Wet Bulb Temperature 84° F (29° C)



Technical Specifications

NETWORKING AND COMMUNICATIONS

Intel® I219LM 10/100/1000 Integrated NIC

Connector

RJ-45

System Interface

PCI (Intel® proprietary) + SMBus

Data rates supported

10 Mbit/s operation (10BASE-T; IEEE 802.3i; IEEE 802.3 clauses 13-14)
100 Mbit/s operation (100BASE-TX; IEEE 802.3u; IEEE 802.3 clauses 21-30)
1000 Mbit/s operation (1000BASE-T; IEEE 802.3ab; IEEE 8023 clauses 40)

Auto-Negotiation (Automatic Speed Selection)

Full Duplex Operation at all Speeds, Half Duplex operation at 10 and 100 Mbit/s

IEEE Compliance

IEEE 802.1p QoS (Quality of Service) Support

IEEE 802.1q VLAN support

IEEE 802.3x Flow Control (IEEE 802.3 clauses 31-32; configurable)

IEEE 802.3az EEE (Energy Efficient Ethernet)

Performance

TCP/IP/UDP Checksum Offload (configurable)

Protocol Offload (ARP & NS)

Large send offload and Giant send offload

Receiving Side Scaling

Jumbo Frame 9K

Power consumption

Cable Disconnetion: 25mW 100Mbps Full Run: 450mW 1000bp Full Run: 1000mW WoL Enable(S3/S4/S5): 50mW WoL Disable(S3/S4/S5): 25mW

Power

Management

ACPI compliant – multiple power modes

Situation-sensitive features reduce power consumption

Advanced link down power saving for reducing link down power consumption

Management Interface

Auto MDI/MDIX Crossover cable detection

IT Manageability

Wake-on-LAN from standby and hibernation (Magic Packet and Microsoft Wake-Up Frame);

Wake-on-LAN from off (Magic Packet only)

PXE 2.1 Remote Boot

Statistics Gathering (SNMP MIB II, Ethernet-like MIB, Ethernet MIB (802.3x, clause 30))

Comprehensive diagnostic and configuration software suite

Virtual Cable Doctor for Ethernet cable status



Technical Specifications

Security & Manageability

Intel® vPro™ support with appropriate Intel® chipset components

Intel® I210 10/100/1000 Integrated NIC (Optional)

Connector

RJ-45

System Interface

PCI (Intel® proprietary) + SMBus

Data rates supported

10 Mbit/s operation (10BASE-T; IEEE 802.3i; IEEE 802.3 clauses 13-14)

100 Mbit/s operation (100BASE-TX; IEEE 802.3u; IEEE 802.3 clauses 21-30) 1000 Mbit/s operation (1000BASE-T; IEEE 802.3ab; IEEE 8023 clauses 40)

Auto-Negotiation (Automatic Speed Selection)

Full Duplex Operation at all Speeds, Half Duplex operation at 10 and 100 Mbit/s

IEEE Compliance

IEEE 802.1p QoS (Quality of Service) Support

IEEE 802.1q VLAN support

IEEE 802.3x Flow Control (IEEE 802.3 clauses 31-32; configurable)

IEEE 802.3az EEE (Energy Efficient Ethernet)

Performance

TCP/IP/UDP Checksum Offload (configurable)

Protocol Offload (ARP & NS)

Large send offload and Giant send offload

Receiving Side Scaling

Jumbo Frame 9K

Power consumption

Cable Disconnetion: 25mW 100Mbps Full Run: 450mW 1000bp Full Run: 1000mW WoL Enable(S3/S4/S5): 50mW WoL Disable(S3/S4/S5): 25mW

Power

Management ACPI compliant – multiple power modes

Situation-sensitive features reduce power consumption

Advanced link down power saving for reducing link down power consumption

Management Interface

Auto MDI/MDIX Crossover cable detection

IT Manageability

Wake-on-LAN from standby and hibernation (Magic Packet and Microsoft Wake-Up Frame);

Wake-on-LAN from off (Magic Packet only)

PXE 2.1 Remote Boot

Statistics Gathering (SNMP MIB II, Ethernet-like MIB, Ethernet MIB (802.3x, clause 30))

Comprehensive diagnostic and configuration software suite

Virtual Cable Doctor for Ethernet cable status



Technical Specifications

Security & Manageability

Interoperability

Frequency Band

Output Power²

Intel® vPro™ support with appropriate Intel® chipset components

Intel® 9560 802.11AC 2x2 with Bluetooth® M.2 Combo Card vPro™

Wireless LAN Standards IEEE 802.11a

IEEE 802.11b IEEE 802.11g IEEE 802.11n IEEE 802.11ac Wi-Fi certified 802.11b/g/n

• 2.402 - 2.482 GHz

802.11a/n

4.9 – 4.95 GHz (Japan)
5.15 – 5.25 GHz
5.25 – 5.35 GHz
5.47 – 5.725 GHz
5.825 – 5.850 GHz

Data Rates • 802.11b: 1, 2, 5.5, 11 Mbps

802.11g: 6, 9, 12, 18, 24, 36, 48, 54 Mbps
802.11a: 6, 9, 12, 18, 24, 36, 48, 54 Mbps
802.11n: MCS 0 ~ MCS 15, (20MHz, and 40MHz)

802.11ac: MCS0 ~ MCS9, (1SS, and 2SS) (20MHz, 40MHz, ,80MHz & 160MHz)

Modulation Direct Sequence Spread Spectrum

BPSK, QPSK, CCK, 16-QAM, 64-QAM, 256-QAM

• IEEE and WiFi compliant 64 / 128 bit WEP encryption for a/b/g mode only

• AES-CCMP: 128 bit in hardware

• 802.1x authentication

• WPA, WPA2: 802.1x. WPA-PSK, WPA2-PSK, TKIP, and AES.

WPA2 certificationIEEE 802.11i

• Cisco Certified Extensions, all versions through CCX4 and CCX Lite

WAPI

Network Architecture Ad-hoc (Peer to Peer)

Models Infrastructure (Access Point Required)

Roaming IEEE 802.11 compliant roaming between access points

802.11b: +18.5dBm minimum
802.11g: +17.5dBm minimum
802.11a: +18.5dBm minimum

802.11n HT20(2.4GHz): +15.5dBm minimum
802.11n HT40(2.4GHz): +14.5dBm minimum
802.11n HT20(5GHz): +15.5dBm minimum
802.11n HT40(5GHz): +14.5dBm minimum
802.11ac VHT80(5GHz): +11.5dBm minimum
802.11ac VHT160(5GHz): +11.5dBm minimum

Power Consumption • Transmit mode 2.0 W

• Receive mode 1.6 W

Idle mode (PSP) 180 mW (WLAN Associated)
Idle mode 50 mW (WLAN unassociated)

Connected Standby 10mW
 Radio disabled 8 mW

Power Management ACPI and PCI Express compliant power management

802.11 compliant power saving mode

Receiver Sensitivity³ 802.11b, 1Mbps: -93.5dBm maximum

802.11b, 11Mbps : -84dBm maximum 802.11a/g, 6Mbps : -86dBm maximum



Technical Specifications

802.11a/g, 54Mbps: -72dBm maximum 802.11n, MCS07: -67dBm maximum 802.11n, MCS15: -64dBm maximum 802.11ac, MCS0: -84dBm maximum 802.11ac, MCS9: -59dBm maximum

Antenna type High efficiency antenna with spatial diversity, mounted in the display enclosure

Two embedded dual band 2.4/5 GHz antennas are provided to the card to support WLAN

MIMO communications and Bluetooth communications

Form Factor PCI-Express M.2 MiniCard

Dimensions Type 2230 : 2.3 x 22.0 x 30.0 mm

0r

Type 1630: 2.3 x 16.0 x 30.0 mm

Weight Type 2230 : 2.8g

0

Type 1630: 2g

Operating Voltage 3.3v +/- 9%

TemperatureOperating 14° to 158° F (-10° to 70° C)
Non-operating -40° to 176° F (-40° to 80° C)

Operating 10% to 90% (non-condensing)
Non-operating 5% to 95% (non-condensing)

Operating 0 to 10,000 ft (3,048 m)

Non-operating 0 to 50,000 ft (15,240 m)

LED Activity

LED Amber — Radio OFF; LED White — Radio ON

1. Check latest software/driver release for updates on supported security features.

Maximum output power may vary by country according to local regulations.

3. Receiver sensitivity is measured at a packet error rate of 8% for 802.11b (CKK modulation) and a packet error rate of 10% for 802.11a/q (OFDM modulation).

HP Integrated Module with Bluetooth® 4.0/4.1/4.2/5.0 Wireless Technology

Bluetooth® Specification 4.0/4.1/4.2/5.0 Compliant

Frequency Band 2402 to 2480 MHz

Number of Available Channels Legacy : 0~79 (1 MHz/CH)

BLE: 0~39 (2 MHz/CH)

Data Rates and Throughput Legacy: 3 Mbps data rate; throughput up to 2.17 Mbps

BLE: 1 Mbps data rate; throughput up to 0.2 Mbps

Legacy: Synchronous Connection Oriented links up to 3, 64 kbps, voice channels

Transmit Power The Bluetooth® component shall operate as a Class II Bluetooth® device with a maximum

transmit power of +4 dBm for BR and EDR.

Power Consumption Peak (Tx) 330 mW Peak (Rx) 230 mW

Coloctive Cuspend 17

Selective Suspend 17 mW Legacy Up to 33 ft (10 m)

Range Legacy Up to 33 ft (10 m) BLE Up to 99 ft (30 m)

Bluetooth® Software Supported

Link Topology

Humidity

Altitude

Microsoft Windows Bluetooth® Software

Power Management Microsoft Windows ACPI, and USB Bus Support **Certifications** FCC (47 CFR) Part 15C, Section 15.247 & 15.249

ETS 300 328, ETS 300 826 Low Voltage Directive IEC950

UL, CSA, and CE Mark

Bluetooth Profiles Supported BT4.1-ESR 5/6/7 Compliance

LE Link Layer Ping LE Dual Mode



Technical Specifications

LE Link Layer

LE Low Duty Cycle Directed Advertising LE L2CAP Connection Oriented Channels

Train Nudging & Interlaced Scan

BT4.2 ESR08 Compliance

LE Secure Connection- Basic/Full LE Privacy 1.2 –Link Layer Privacy

LE Privacy 1.2 - Extended Scanner Filter Policies

LE Data Packet Length Extension

FAX Profile (FAX)

Basic Imaging Profile (BIP)2 Headset Profile (HSP) Hands Free Profile (HFP)

Advanced Audio Distribution Profile (A2DP)

Security & Manageability

Intel® vPro™ support with appropriate Intel® chipset components

Intel® 9560 802.11AC 2x2 with Bluetooth® M.2 Combo Card non-vPro™

Wireless LAN Standards IEEE 802.11a

IEEE 802.11b
IEEE 802.11g
IEEE 802.11n
IEEE 802.11ac
Wi-Fi certified

InteroperabilityWi-Fi certifieFrequency Band802.11b/g/n

• 2.402 - 2.482 GHz

802.11a/n

4.9 – 4.95 GHz (Japan)
5.15 – 5.25 GHz
5.25 – 5.35 GHz
5.47 – 5.725 GHz
5.825 – 5.850 GHz

Data Rates • 802.11b: 1, 2, 5.5, 11 Mbps

802.11g: 6, 9, 12, 18, 24, 36, 48, 54 Mbps
802.11a: 6, 9, 12, 18, 24, 36, 48, 54 Mbps
802.11n: MCS 0 ~ MCS 15, (20MHz, and 40MHz)

802.11ac: MCS0 ~ MCS9, (1SS, and 2SS) (20MHz, 40MHz, ,80MHz & 160MHz)

Modulation Direct Sequence Spread Spectrum

BPSK, QPSK, CCK, 16-QAM, 64-QAM, 256-QAM

Security¹ • IEEE and WiFi compliant 64 / 128 bit WEP encryption for a/b/g mode only

• AES-CCMP: 128 bit in hardware

• 802.1x authentication

• WPA, WPA2: 802.1x. WPA-PSK, WPA2-PSK, TKIP, and AES.

WPA2 certificationIEEE 802.11i

• Cisco Certified Extensions, all versions through CCX4 and CCX Lite

WAPI

Network Architecture Ad-hoc (Peer to Peer)

Models Infrastructure (Access Point Required)

Roaming IEEE 802.11 compliant roaming between access points

802.11b: +18.5dBm minimum
 802.11g: +17.5dBm minimum

802.11a:+18.5dBm minimum802.11n HT20(2.4GHz):+15.5dBm minimum

802.11n HT20(2.4GHz): +15.5dBm minimum
 802.11n HT40(2.4GHz): +14.5dBm minimum
 802.11n HT20(5GHz): +15.5dBm minimum



Output Power²

Technical Specifications

802.11n HT40(5GHz): +14.5dBm minimum
802.11ac VHT80(5GHz): +11.5dBm minimum
802.11ac VHT160(5GHz): +11.5dBm minimum

Power Consumption • Transmit mode 2.0 W

• Receive mode 1.6 W

Idle mode (PSP) 180 mW (WLAN Associated)
Idle mode 50 mW (WLAN unassociated)

Connected Standby 10mW
 Radio disabled 8 mW

Power Management ACPI and PCI Express compliant power management

802.11 compliant power saving mode

Receiver Sensitivity³ 802.11b, 1Mbps: -93.5dBm maximum

802.11b, 11Mbps: -84dBm maximum 802.11a/g, 6Mbps: -86dBm maximum 802.11a/g, 54Mbps: -72dBm maximum 802.11n, MCS07: -67dBm maximum 802.11n, MCS15: -64dBm maximum 802.11ac, MCS0: -84dBm maximum 802.11ac, MCS9: -59dBm maximum

Antenna type High efficiency antenna with spatial diversity, mounted in the display enclosure

Two embedded dual band 2.4/5 GHz antennas are provided to the card to support WLAN

MIMO communications and Bluetooth communications

Form Factor PCI-Express M.2 MiniCard

Dimensions Type 2230 : 2.3 x 22.0 x 30.0 mm

0r

Type 1630 : 2.3 x 16.0 x 30.0 mm

Weight Type 2230 : 2.8g

0r

Type 1630 : 2g 3.3v +/- 9%

Operating Voltage 3.3v +/- 9%
Temperature Operating

mperature Operating 14° to 158° F (–10° to 70° C)
Non-operating –40° to 176° F (–40° to 80° C)

Operating 10% to 90% (non-condensing)
Non-operating 5% to 95% (non-condensing)
Operating 0 to 10,000 ft (3,048 m)

Altitude Operating 0 to 10,000 ft (3,048 m) Non-operating 0 to 50,000 ft (15,240 m)

LED Amber – Radio OFF; LED White – Radio ON

1. Check latest software/driver release for updates on supported security features.

2. Maximum output power may vary by country according to local regulations.

Maximum output power may vary by country according to local regulations.
 Receiver sensitivity is measured at a packet error rate of 8% for 802 11h (CKK modulations).

3. Receiver sensitivity is measured at a packet error rate of 8% for 802.11b (CKK modulation) and a packet error rate of 10% for 802.11a/g (OFDM modulation).

HP Integrated Module with Bluetooth® 4.0/4.1/4.2/5.0 Wireless Technology

Bluetooth® Specification 4.0/4.1/4.2/5.0 Compliant

Frequency Band 2402 to 2480 MHz

Number of Available Channels Legacy : 0~79 (1 MHz/CH)

BLE: 0~39 (2 MHz/CH)

Data Rates and Throughput Legacy: 3 Mbps data rate; throughput up to 2.17 Mbps

BLE: 1 Mbps data rate; throughput up to 0.2 Mbps

Legacy: Synchronous Connection Oriented links up to 3, 64 kbps, voice channels

Transmit Power The Bluetooth® component shall operate as a Class II Bluetooth® device with a maximum

transmit power of +4 dBm for BR and EDR.

Humidity

Technical Specifications

Power Consumption Peak (Tx) 330 mW

Peak (Rx) 230 mW

Selective Suspend 17 mW

Range Legacy Up to 33 ft (10 m)

BLE Up to 99 ft (30 m)

Bluetooth® Software Supported

Link Topology

Microsoft Windows Bluetooth® Software

Power Management Microsoft Windows ACPI, and USB Bus Support Certifications FCC (47 CFR) Part 15C. Section 15.247 & 15.249

ETS 300 328, ETS 300 826

Low Voltage Directive IEC950 UL, CSA, and CE Mark

BT4.1-ESR 5/6/7 Compliance **Bluetooth Profiles Supported**

> LE Link Layer Ping LE Dual Mode LE Link Laver

LE Low Duty Cycle Directed Advertising LE L2CAP Connection Oriented Channels

Train Nudging & Interlaced Scan BT4.2 ESR08 Compliance LE Secure Connection- Basic/Full LE Privacy 1.2 -Link Layer Privacy

LE Privacy 1.2 - Extended Scanner Filter Policies

LE Data Packet Length Extension

FAX Profile (FAX)

Basic Imaging Profile (BIP)2 Headset Profile (HSP) Hands Free Profile (HFP)

Advanced Audio Distribution Profile (A2DP)

Realtek RTL8822BE 802.11ac 2x2 with Bluetooth® M.2 Combo Card

Wireless LAN Standards IEEE 802.11a

> IEEE 802.11b IEEE 802.11g IEEE 802.11n IEEE 802.11ac Wi-Fi certified

Interoperability **Frequency Band** 802.11b/q/n • 2.402 - 2.482 GHz

802.11a/n

• 4.9 – 4.95 GHz (Japan) • 5.15 - 5.25 GHz • 5.25 - 5.35 GHz • 5.47 - 5.725 GHz • 5.825 – 5.850 GHz

Data Rates • 802.11b: 1, 2, 5.5, 11 Mbps

> • 802.11q: 6, 9, 12, 18, 24, 36, 48, 54 Mbps • 802.11a: 6, 9, 12, 18, 24, 36, 48, 54 Mbps • 802.11n: MCS 0 ~ MCS 15, (20MHz, and 40MHz)

• 802.11ac: MCS0 ~ MCS9, (1SS, and 2SS) (20MHz, 40MHz, ,80MHz & 160MHz)

Modulation **Direct Sequence Spread Spectrum**

BPSK, QPSK, CCK, 16-QAM, 64-QAM, 256-QAM

Security¹ • IEEE and WiFi compliant 64 / 128 bit WEP encryption for a/b/g mode only

• AES-CCMP: 128 bit in hardware

802.1x authentication



Technical Specifications

Receiver Sensitivity³

• WPA, WPA2: 802.1x. WPA-PSK, WPA2-PSK, TKIP, and AES.

 WPA2 certification • IEEE 802.11i

Cisco Certified Extensions, all versions through CCX4 and CCX Lite

WAPI

Network Architecture Ad-hoc (Peer to Peer)

Models Infrastructure (Access Point Required)

IEEE 802.11 compliant roaming between access points Roaming

Output Power² • 802.11b: +14dBm minimum • 802.11g: +12dBm minimum

• 802.11a: +12dBm minimum

• 802.11n HT20(2.4GHz): +12dBm minimum • 802.11n HT40(2.4GHz): +12dBm minimum 802.11n HT20(5GHz): +10dBm minimum • 802.11n HT40(5GHz): +10dBm minimum • 802.11ac VHT80(5GHz): +10dBm minimum

Power Consumption Transmit mode2.0 W

• Receive mode 1.6 W

• Idle mode (PSP) 180 mW (WLAN Associated) • Idle mode 50 mW (WLAN unassociated)

 Connected Standby 10mW Radio disabled 8 mW

ACPI and PCI Express compliant power management Power Management

> 802.11 compliant power saving mode 802.11b, 1Mbps: -93.5dBm maximum 802.11b, 11Mbps: -84dBm maximum 802.11a/g, 6Mbps: -86dBm maximum

802.11a/q, 54Mbps: -72dBm maximum 802.11n, MCS07: -67dBm maximum 802.11n, MCS15: -64dBm maximum 802.11ac. MCS0: -84dBm maximum 802.11ac, MCS9: -59dBm maximum

High efficiency antenna with spatial diversity, mounted in the display enclosure Antenna type

Two embedded dual band 2.4/5 GHz antennas are provided to the card to support WLAN

MIMO communications and Bluetooth communications

Form Factor PCI-Express M.2 MiniCard

Dimensions Type 2230: 2.3 x 22.0 x 30.0 mm

Weight Type 2230: 2.8q 3.3v +/- 9% Operating Voltage

Temperature Operating 14° to 158° F (-10° to 70° C)

> Non-operating -40° to 176° F (-40° to 80° C) Operating 10% to 90% (non-condensing) Non-operating 5% to 95% (non-condensing)

Altitude Operating 0 to 10,000 ft (3,048 m)

Non-operating 0 to 50,000 ft (15,240 m) LED Amber - Radio OFF; LED White - Radio ON

1. Check latest software/driver release for updates on supported security features.

2. Maximum output power may vary by country according to local regulations.

3. Receiver sensitivity is measured at a packet error rate of 8% for 802.11b (CKK modulation) and a packet error rate of 10% for 802.11a/q (OFDM modulation).

HP Integrated Module with Bluetooth® 4.0/4.1/4.2 Wireless Technology

Bluetooth® Specification 4.0/4.1/4.2 Compliant **Frequency Band** 2402 to 2480 MHz



Humidity

LED Activity

HP EliteDesk 800 G4 Workstation Edition

Technical Specifications

Number of Available Channels Legacy : 0~79 (1 MHz/CH)

BLE: 0~39 (2 MHz/CH)

Data Rates and Throughput Legacy : 3 Mbps data rate; throughput up to 2.17 Mbps

BLE: 1 Mbps data rate; throughput up to 0.2 Mbps

Legacy: Synchronous Connection Oriented links up to 3, 64 kbps, voice channels

Legacy: Asynchronous Connection Less links 2178.1 kbps/177.1 kbps asymmetric (3-DH5) or

864 kbps symmetric (3-EV5)

Transmit Power The Bluetooth® component shall operate as a Class II Bluetooth® device with a maximum

transmit power of +4 dBm for BR and EDR.

Power Consumption Peak (Tx) 330 mW

Peak (Rx) 230 mW

Selective Suspend 17 mW

Electrical Interface USB 2.0 compliant

Bluetooth® Software Supported

Link Topology

Microsoft Windows Bluetooth® Software

Power Management Microsoft Windows ACPI, and USB Bus Support **Certifications** FCC (47 CFR) Part 15C, Section 15.247 & 15.249

ETS 300 328, ETS 300 826 Low Voltage Directive IEC950

UL, CSA, and CE Mark

Bluetooth Profiles Supported BT4.1-ESR 5/6/7 Compliance

LE Link Layer Ping LE Dual Mode LE Link Layer

LE Low Duty Cycle Directed Advertising LE L2CAP Connection Oriented Channels

Train Nudging & Interlaced Scan BT4.2 ESR08 Compliance

LE Secure Connection- Basic/Full LE Privacy 1.2 -Link Layer Privacy

LE Privacy 1.2 - Extended Scanner Filter Policies

LE Data Packet Length Extension

FAX Profile (FAX)

Basic Imaging Profile (BIP)2 Headset Profile (HSP) Hands Free Profile (HFP)

Advanced Audio Distribution Profile (A2DP)

Realtek RTL8821CE 802.11ac 1x1 with Bluetooth® M.2 Combo Card

Wireless LAN Standards IEEE 802.11a

IEEE 802.11b
IEEE 802.11g
IEEE 802.11n
IEEE 802.11ac
Wi-Fi certified

Interoperability Wi-Fi certified 802.11b/g/n • 2.402 – 2.482 GHz

802.11a/n

• 4.9 – 4.95 GHz (Japan)

• 5.15 – 5.25 GHz • 5.25 – 5.35 GHz • 5.47 – 5.725 GHz

• 5.825 – 5.850 GHz

Technical Specifications

Receiver Sensitivity³

Data Rates • 802.11b: 1, 2, 5.5, 11 Mbps

802.11g: 6, 9, 12, 18, 24, 36, 48, 54 Mbps
802.11a: 6, 9, 12, 18, 24, 36, 48, 54 Mbps
802.11n: MCS 0 ~ MCS 15, (20MHz, and 40MHz)

802.11ac: MCS0 ~ MCS9, (1SS, and 2SS) (20MHz, 40MHz, and 80MHz)

Modulation Direct Sequence Spread Spectrum

BPSK, QPSK, CCK, 16-QAM, 64-QAM, 256-QAM

Security¹ • IEEE and WiFi compliant 64 / 128 bit WEP encryption for a/b/g mode only

• AES-CCMP: 128 bit in hardware

• 802.1x authentication

• WPA, WPA2: 802.1x. WPA-PSK, WPA2-PSK, TKIP, and AES.

WPA2 certificationIEEE 802.11i

• Cisco Certified Extensions, all versions through CCX4 and CCX Lite

WAPI

Network Architecture Ad-hoc (Peer to Peer)

Models Infrastructure (Access Point Required)

RoamingIEEE 802.11 compliant roaming between access points
Output Power²
• 802.11b: +14dBm minimum

802.11b: +14dBm minimum
802.11g: +12dBm minimum
802.11a: +12dBm minimum

802.11n HT20(2.4GHz): +12dBm minimum
802.11n HT40(2.4GHz): +12dBm minimum
802.11n HT20(5GHz): +10dBm minimum
802.11n HT40(5GHz): +10dBm minimum
802.11ac VHT80(5GHz): +10dBm minimum

Power Consumption • Transmit mode2.0 W

• Receive mode 1.6 W

Idle mode (PSP) 180 mW (WLAN Associated)
Idle mode 50 mW (WLAN unassociated)

Connected Standby 10mW
 Radio disabled 8 mW

Power Management ACPI and PCI Express compliant power management

802.11 compliant power saving mode 802.11b, 1Mbps: -93.5dBm maximum 802.11b, 11Mbps: -84dBm maximum 802.11a/g, 6Mbps: -86dBm maximum 802.11a/g, 54Mbps: -72dBm maximum

802.11a/g, 54Mbps: -72dBm maximu 802.11n, MCS07: -67dBm maximum 802.11n, MCS15: -64dBm maximum 802.11ac, MCS0: -84dBm maximum 802.11ac, MCS9: -59dBm maximum

Antenna type High efficiency antenna.

One embedded dual band 2.4/5 GHz antenna is provided to the card to support WLAN

communications and Bluetooth communications

Form FactorPCI-Express M.2 MiniCardDimensionsType 2230 : 2.3 x 22.0 x 30.0 mm

 Weight
 Type 2230 : 2.8g

 Operating Voltage
 3.3v +/- 9%

Temperature Operating 14° to 158° F (–10° to 70° C)

Non-operating -40° to 176° F (-40° to 80° C)
Operating 10% to 90% (non-condensing)
Non-operating 5% to 95% (non-condensing)

Operating 0 to 10,000 ft (3,048 m)
Non-operating 0 to 50,000 ft (15,240 m)

LED Amber – Radio OFF; LED White – Radio ON



Humidity

Altitude

LED Activity

Technical Specifications

- Check latest software/driver release for updates on supported security features.
- 2. Maximum output power may vary by country according to local regulations.
- 3. Receiver sensitivity is measured at a packet error rate of 8% for 802.11b (CKK modulation) and a packet error rate of 10% for 802.11a/a (OFDM modulation).

HP Integrated Module with Bluetooth® 4.0/4.1/4.2 Wireless Technology

Bluetooth® Specification4.0/4.1/4.2 Compliant **Frequency Band**2402 to 2480 MHz

Number of Available Channels Legacy : 0~79 (1 MHz/CH) BLE : 0~39 (2 MHz/CH)

Data Rates and Throughput Legacy: 3 Mbps data rate; throughput up to 2.17 Mbps

BLE: 1 Mbps data rate; throughput up to 0.2 Mbps

Legacy: Synchronous Connection Oriented links up to 3, 64 kbps, voice channels

Legacy: Asynchronous Connection Less links 2178.1 kbps/177.1 kbps asymmetric (3-DH5) or

864 kbps symmetric (3-EV5)

Transmit Power The Bluetooth® component shall operate as a Class II Bluetooth® device with a maximum

transmit power of +4 dBm for BR and EDR.

Power Consumption Peak (Tx) 330 mW

Peak (Rx) 230 mW Selective Suspend 17 mW

Electrical Interface USB 2.0 compliant

Bluetooth® Software Supported

Link Topology

Microsoft Windows Bluetooth® Software

Power Management Microsoft Windows ACPI, and USB Bus Support

Certifications ETS 300 328, ETS 300 826 Low Voltage Directive IEC950

UL, CSA, and CE Mark

Bluetooth Profiles Supported

BT4.1-ESR 5/6/7 Compliance

LE Link Layer Ping LE Dual Mode LE Link Layer

LE Low Duty Cycle Directed Advertising LE L2CAP Connection Oriented Channels

Train Nudging & Interlaced Scan BT4.2 ESR08 Compliance

LE Secure Connection- Basic/Full LE Privacy 1.2 –Link Layer Privacy

LE Privacy 1.2 - Extended Scanner Filter Policies

LE Data Packet Length Extension

FAX Profile (FAX)

Basic Imaging Profile (BIP)2 Headset Profile (HSP) Hands Free Profile (HFP)

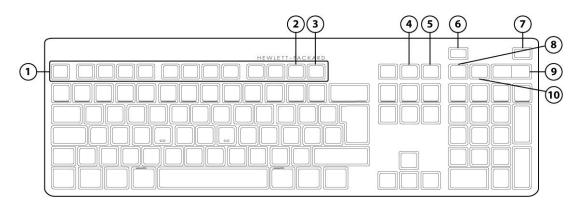
Advanced Audio Distribution Profile (A2DP)



Technical Specifications

I/O DEVICES

HP Conferencing Keyboard



1.	Function Keys	6.	End/Decline a Call
2.	F11 Lync or Skype for Business Contact list ¹	7.	Answer a Call
3.	F12 Lync or Skype for Business Calendar ²	8.	Microphone Mute
4.	Share Screen	9.	Volume Up/Down
5.	Stop Webcam	10.	Audio Mute

¹Microsoft Lync 2013, or Skype for Business, or Microsoft Outlook 2013 Contact list ²Microsoft Lync 2013, or Skype for Business, or Microsoft Outlook 2013 Calendar

HP USB Premium Keyboard

Physical Characteristics	Keys	104, 105 layout (depending upon country)
	Dimensions (L x W x H)	17.04 x 5.55 x 0.52 in (433 x 141 x13.2 mm)
	Weight	1.54 lb (698ց)
Electrical	Operating voltage	5 VDC, +/-5%
	Power consumption	35mA (All LED on)
	System interface	USB Type A plug connector
	ESD	Contact Discharge: 8 KV Air Discharge: 15 KV
	EMI - RFI	Conforms to FCC rules for a Class B computing device
	Microsoft® PC 99 - 2001	Functionally compliant
Mechanical	Keycaps	Low-profile design
	Switch actuation	60±10g nominal peak force with tactile feedback
	Switch life	10 million keystrokes (Life tester)
	Switch type	Contamination-resistant switch membrane
	Key-leveling mechanisms	For all double-wide and greater-length keys
	Cable length	6 ft (1.8 m)
	Microsoft PC 99 - 2001	Mechanically compliant

Technical Specifications

Environmental Acoustics 43-dBA maximum sound pressure level

Operating temperature 50° to 122° F (10° to 50° C) Non-operating temperature -22° to 140° F (-30° to 60° C)

Operating humidity 10% to 90% (non-condensing at ambient) Non-operating humidity 20% to 80% (non-condensing at ambient)

Operating shock 40 g, six surfaces

Non-operating shock 80 g, six surfaces

Operating vibration 2-g peak acceleration

Non-operating vibration 4-g peak acceleration

Drop (out of box) 26 in (66 cm) on carpet, six-drop sequence

Drop (in box) 30 in (76.2 cm) on concrete, 16-drop sequence

Approvals UL, FCC, CE Mark, TUV GS, VCCI, BSMI, C-Tick, KC

Ergonomic compliance TUVGS

Kit contents Keyboard, QSP
Warranty Card Product Notice

Skylab USB Wired Keyboard

Physical Characteristics Keys 104, 105, 106, 107, 109 layout (depending upon country)

Dimensions 171.97 x 68.35 x 8.27 in (436.8± 1.5 x 137.6± 1.0 x 21.0±

 $(L \times W \times H)$ 1.0 cm)

Weight 1.32 lb (0.6± 0.08 kg)

Electrical Operating voltage 4.4-5.25VDC

Power consumption 50-mA maximum (with 5 VDC power supplied and three

LEDs ON)

System interface USB

ESD Contact Discharge: 2, 4,6,8KV

Air Discharge: 2, 4, 8,10,12.5KV

EMI - RFI Conforms to FCC rules for a Class B computing device

Mechanical Keycaps Low-profile design

Switch actuation 60±10g nominal peak force with tactile feedback

Switch life 10 million keystrokes (Life tester)

Switch type Contamination-resistant switch membrane
Key-leveling mechanisms For all double-wide and greater-length keys

Cable length 6 ft (1.8 m)

Technical Specifications

Microsoft PC 99 - 2001 Mechanically compliant

Environmental Acoustics 43-dBA maximum sound pressure level

Operating temperature 50° to 122° F (10° to 50° C)

Non-operating temperature Minus 30 degress to 60 degress Celsius

Operating humidity 10% to 90% (non-condensing at ambient)

Non-operating humidity 20% to 80% (non-condensing at ambient)

Operating shock 40 g, six surfaces

Non-operating shock 80 g, six surfaces

Operating vibration 2-g peak acceleration

Non-operating vibration 4-g peak acceleration

Drop (out of box) 26 in (66 cm) on carpet, six-drop sequence

Drop (in box) 30 in (76.2 cm) on concrete, 16-drop sequence

Approvals UL, FCC, CE Mark, TUV GS, VCCI, BSMI, C-Tick, KC

Ergonomic compliance ANSI HFS 100, ISO 9241-4, and TUVGS

Kit contents Keyboard, Installation Guide, Warranty card, Safety and Comfort Guide

HP USB Premium Mouse

Dimensions (H x L x W) 4.21 x 2.64 x 1.52 in (107 x 67 x 38.7 mmm)

Weight 0.19lb (90g)

Environmental Operating temperature 50° to 122°F (10° to 50° C)

Non-operating temperature -22° to 140°F (-30° to 60° C)

Operating humidity 10% to 90% (non-condensing at ambient)
Non-operating humidity 20% to 80% (non-condensing at ambient)

Operating shock50 g, 6 surfacesNon-operating shock80 g, 6 surfacesOperating vibration2 g peak accelerationNon-operating vibration4 g peak acceleration

Electrical Operating voltage 5 VDC, +/-5%

Power consumption 12mA
Connector USB 2.0

Type 3D mouse (3 keys and wheel)

Resolution 800, 1200, 1600 DPI Sensor Pixart PAN3606DL

Tracking speed Tracking acceleration 8G(max), 1G=9.8m/s2

Cable length 6 ft (1.8 m)
Color Jack Black

Regulatory approvals Compliant UL, FCC, CE Mark, TUV GS, VCCI, BSMI, C-Tick, KC

Mechanical

Technical Specifications

HP USB Mouse

Dimensions 37mm*115mm*62.9mm

(HxLxW)

Mechanical

Weight 90 +10g/- 5 g

Color Black
Connector USB

Resolution 800 DPI sensitivity

Buttons Two primary buttons and clickable scroll wheel

AUDIO/MULTIMEDIA

Type Integrated

HD Stereo Codec Conexant CX20632

Front: 1 - Headset connector supports a CTIA style headset and is re-taskable as a Line-in, Line-

out, Microphone-in or Headphone-out port

1 - Headphone port Rear: Line-out

Line-in which is retaskable as a Microphone Input

Audio I/O Ports All ports are 3.5mm and support stereo

Internal Speaker Amplifier 2W class D mono amplifier for the internal speaker only. External speakers must be powered

Playback multi-streaming can be enabled in the audio control panel to allow independent audio

Multi-streaming Capable streams to be sent to/from the front and rear jacks or integrated speaker.

Independent sampling rates for DAC's and ADC's; supports resolutions from 16 to 24-bit; 44.1 kHz

Sampling to 192 kHz for DAC and 44.1 kHz to 96 kHz for ADC

Wavetable Syntheses Yes - Uses OS soft wavetable

Analog Audio Yes

of Channels on Line-Out Stereo (Left & Right channels)

Internal Speaker Yes

Technical Specifications

POWER

Unit Environment and Operating Conditions

Operating: 5°C ~45°C

Temperature Range Non-Operating: -40°C ~66°C

Operating 5% to 90% relative humidity at max inlet temperature

Non Operating 5% to 90% relative humidity at max inlet temperature Relative Humidity

Maximum Altitude Operating: 5000m

Non-operating: 50,000 ft (15240 m) (unpressurized)

80 PLUS Gold 500W active PFC / 80 PLUS Gold

87/90/87% efficient at 20/50/100% load (115V)

250W active PFC / 80 PLUS Platinum 80 PLUS Platinum

> 90/92/89% efficient at 20/50/100% load (115V) 91/93/90% efficient at 20/50/100% load (230V)

Operating Voltage Range 90Vac~264Vac Rated Voltage Range 100Vac~240Vac 50HZ~60HZ **Rated Line Frequency Operating Line Frequency** 47HZ~63HZ **Rated Input Current** 500W ≤6A 250W≦3A

Rated Input Current with

Energy Efficient* Power 500W ≤6A Supply 250W ≤3A **DC Output** +12V

Current Leakage (NFPA 99:

Less than 500 microamps of leakage current at 120 Vac with the ground wire disconnected, as 2102) required for Non-patient Electrical Appliances and Equipment used in a patient care facility or

that contact patients in normal use. Per section 10.3.5.1.

Less than 100 microamps of leakage current at 120 Vac with the ground wire intact with normal polarity, as required for Non-patient Electrical Appliances and Equipment used in a patient care

facility or that contact patients in normal use. Per section 10.3.5.1.

Power Supply Fan 70mm variable speed **Power cord length** 6.0 ft. (1.83 m) **External Power Adapter** Internal power supply

Dimensions 165mm x 95mm x 73mm

Total Cord Length 6.0 ft. (1.83 m)

Technical Specifications

WEIGHTS & DIMENSIONS

Chassis (W x D x H) 6.1 x 14.6 x 14.4 in

154 x 370 x 365 mm

System Volume 1269 cu in

20.8 L

System Weight 21.74 lb

9.86 kg

Max Supported Weight 77 lb (desktop orientation) 35 kg

Packaging (W x D x H) 11.77 x 18.82 x 20.35 in

299 x 478 x 517 mm

Shipping Weight 24.98 lb

11.34 kg

Palletization Profile 8 units per layer

4 layers ax

32 units per pallet

1200*1000*2203 mm (include the pallet)



Technical Specifications – Miscellaneous Features

MISCELLANEOUS FEATURES

Management Features

- Advanced Configuration and Power Management Interface (ACPI). Allows the system to wake from a low power mode.
 Controls system power consumption, making it possible to place individual cards and peripherals in a low-power or powered-off state without affecting other elements of the system.
- Intel® Wired for Management support; industry wide initiative to make Intel® architecture based PCs, servers and mobile computers more inherently manageable out-of-the-box and over the network
- Dual State Power Button; acts as both an on/off button and a suspend-to-sleep button

Serviceability Features

- Dual colored power LED on front of computer to indicate either normal or fault condition
- Diagnostic LED Explanation Table:
 - Power LED will blink red 2 to 5 times, then blink white 2 or more times, then repeat (with beep tones for each blink initially):
 - 2 red + 2 white User must provide file for BIOS recovery (USB storage typically)
 - 2 red + 3 white User must enter a key sequence to proceed with recovery by policy
 - 2 red + 4 white BIOS recovery is in progress
 - 3 red + 2 white Memory could not be initialized
 - 3 red + 3 white Graphics adaptor could not be found
 - 3 red + 4 white Power supply failure / not connected
 - 3 red + 5 white Processor not installed
 - 3 red + 6 white Current processor does not support an enabled feature
 - 4 red + 2 white Processor has exceeded its temperature threshold / system thermal shutdown
 - 4 red + 3 white System internal temperature has exceeded its threshold
 - 5 red + 2 white System controller firmware is not valid
 - 5 red + 3 white System controller detected BIOS is not executing
 - 5 red + 4 white BIOS could not complete initialization / PCA failure
 - 5 red + 5 white System controller rebooted the system after a health or recovery timer triggered
- HP PC Hardware Diagnostics UEFI:
 - This utility enables hardware level testing outside the operating system on many components. The diagnostics can be invoked by pressing F2 at POST, and is available as a download from HP Support
- System/Emergency ROM
- Flash ROM
- CMOS Battery Holder for easy replacement
- Flash Recovery with Video Configuration Record Software 5 Aux Power LED on System PCA
- Processor ZIF Socket for easy Upgrade
- Over-Temp Warning on Screen (Requires IM Agents)
- Clear Password Jumper
- DIMM Connectors for easy Upgrade
- Clear CMOS Button
- NIC LEDs (integrated) (Green & Amber)
- Dual Color Power and HD LED To Indicate Normal Operations and Fault Conditions
- Color coordinated cables and connectors
- Tool-less Hood Removal
- Front power switch
- System memory can be upgraded without removing the system board or any internal components
- Green Pull Tabs, and Quick Release Latches for easy Identification



Technical Specifications – Miscellaneous Features

Additional Features	Description
Tower Orientation	Product can be oriented as either a desktop (horizontal) or tower (vertical)
Drive Lock	Implementation of the industry standard ATA Security feature set. When enabled, it prevents software access to user data on the drive until one or two user-defined passwords are provided.
Boot Sectors Protection	MBR and GPT sectors of the hard drive are critical to booting the operating system. By saving the MBR or GPT data (depending on the how the OS was installed), the BIOS will be able to monitor for changes and allow the user to override them with the backup copy at boot-up.
Drive Protection System	DPS Access through F10 Setup during Boot
	A diagnostic hard drive self- test. It scans critical physical components and every sector of the hard drive for physical faults and then reports any faults to the user
	Running independently of the operating system, it can be accessed through a Windows-based diagnostics utility or through the computer's setup procedure. It produces an evaluation on whether the hard drive is the source of the problem and needs to be replaced
	The system expands on the Self-Monitoring, Analysis, and Reporting Technology (SMART), a continuously running systems diagnostic that alerts the user to certain types of failures
SMART Technology (Self-Monitoring, Analysis and Reporting Technology)	Allows hard drives to monitor their own health and to raise flags if imminent failures were predicted
SMART I - Drive Failure Prediction	Predicts failures before they occur. Tracks fault prediction and failure indication parameters such as re-allocated sector count, spin retry count, calibration retry count
SMART II - Off-Line Data Collection	By avoiding actual hard drive failures, SMART hard drives act as "insurance" against unplanned user downtime and potential data loss from hard drive failure
SMART III - Off-Line Read Scanning with Defect Reallocation	IOEDC: I/O Error Detection Circuitry
SMART IV - End-to-End CRC for hard drives	Detects erro rs in Read/Write buffers on HDD cache RAM



Technical Specifications – After Market Options

AFTER MARKET OPTIONS

Graphics Solutions	<u>Part Number</u>
AMD Radeon RX 550 4GB 2DP Card	3TK71AA
AMD Radeon R7 430 2GB 2DP Card	3MQ82AA
HP DisplayPort To HDMI True 4k Adapter	2JA63AA
HP DVI Cable Kit	DC198A
HP HDMI Standard Cable Kit	T6F94AA
HP DisplayPort Cable Kit	VN567AA
HP DisplayPort To VGA Adapter	AS615AA
HP DisplayPort To DVI-D Adapter	FH973AA

Data Storage Drives	<u>Part Number</u>
HP 256GB SATA TLC Non-SED Solid State Drive	P1N68AA
HP PCIe NVME TLC 256GB SSD M.2 Drive	1CA51AA
HP PCIe NVME TLC 512GB SSD M.2 Drive	X8U75AA
HP PCIe NVME TLC 512GB SSD PCIe Drive	Z4L70AA
HP 500GB 7200PRM SATA 6.0Gb/s 3.5" Hard Drive	QK554AA
HP 1TB 7200rpm SATA 6Gb/s 3.5" Hard Drive	QK555AA
HP SATA SuperMulti JB Drive	QS208AA
HP 9.5mm Slim Removable SATA 500GB	T7G14AA

Input Devices	<u>Part Number</u>
HP USB (Grey) SmartCard CCID Keyboard	J7H70AA
HP USB Antimicrobial Business Slim Keyboard and Mouse (China Only)	Z9H50AA
HP USB Buisness Slim CCID SmartCard Keyboard	Z9H48AA
HP USB Business Slim (Grey) Keyboard (EMEA Only)	Z9H49AA
HP USB Business Slim Keyboard	N3R87AA
HP USB Business Slim Keyboard and Mouse and Mousepad	T4E63AA
HP USB Collaboration Keyboard	Z9N38AA
HP USB Keyboard	QY776AA
HP USB Keyboard and Mouse Healthcare Edition	1VD81AA
HP USB Premium Keyboard	Z9N40AA
HP USB PS/2 Washable Keyboard & Mouse	BU207AA
HP Wireless Business Slim Keyboard and Mouse	N3R88AA
HP Wireless Collaboration Keyboard	Z9N39AA
HP Wireless Premium Keyboard	Z9N41AA
HP PS/2 Business Slim Keyboard	N3R86AA
HP USB Grey v2 Mouse (EMEA only)	Z9H74AA
HP USB Premium Mouse	1JR32AA
HP PS/2 Mouse	QY775AA
HP USB 1000dpi Laser Mouse	QY778AA
HP USB Hardened Mouse	P1N77AA



Technical Specifications – After Market Options

HP USB Mouse QY777AA

System Memory	Part Number
HP 4GB DDR4-2666 DIMM	3TK85AA
HP 8GB DDR4-2666 DIMM	3TK87AA
HP 16GB DDR4-2666 DIMM	3TK83AA
Multimedia Devices	Part Number
HP Business Headset v2	T4E61AA
HP USB Business Speakers v2	N3R89AA
Security Devices	<u>Part Number</u>
HP Solenoid Lock & Hood Sensor (MT)	J6L42AA
HP Business PC Security Lock v3 Kit	3XJ17AA
HP Dual Head Keyed Cable Lock	T1A64AA
HP Keyed Cable Lock 10mm	T1A62AA
HP Master Keyed Cable Lock 10mm	T1A63AA
I/O Devices	Part Number
HP DisplayPort™ Port Flex IO	3TK72AA
HP HDMI Port Flex IO (400/600/800)	3TK74AA
HP Thunderbolt™ 3.0 PCIe Card	4CX35AA
HP Type-C™ USB 3.1 Gen2 Port Flex IO	3TK78AA
HP VGA Port Flex IO	3TK80AA
HP Internal Serial Port (600/705/800)	3TK82AA
HP PCIe x1 Parallel Port Card	N1M40AA
HP 800/600/400 G4 Serial/ PS/2 Adapter	1VD82AA
Communication Devices	Part Number
Intel® 9260 802.11ac non-vPro PCIe x1 Card	3TK89AA
Realtek 8822BE 802.11ac PCIe x1 Card	3TK90AA
Intel® Optane Memory	Part Number
Intel® Optane Memory 16GB (Cache)	1WV97AA



Change Log

Date	Version History	Action	Description of Change
December 5, 2018	From v1 to v2	Changed	Product images
January 16, 2019	From v2 to v3	Added	AMD® Radeon™ RX580 8GB FH GDDR5, AMD® Radeon™ R7 430 2GB GDDR5 64bit 2DP, NVIDIA® GeForce® RTX 2080 8GB GDDR6 and NVIDIA® Quadro P620 2GB Graphics Card to Graphics section, Added 2TB 5400RPM 2.5in SATA SSHD to Storage section
February 7, 2019	From v3 to v4	Removed	PhoneWise from Software section



© Copyright 2019 HP Development Company, L.P. All rights reserved.

The information contained herein is subject to change without notice. The only warranties for HP products are set forth in the express limited warranty statements accompanying such products. Nothing herein should be construed as constituting an additional warranty. HP shall not be liable for technical or editorial errors or omissions contained herein. Microsoft and Windows are registered trademarks or trademarks of Microsoft Corporation in the U.S. and/or other countries. Intel, Celeron, Core, Pentium are registered trademarks or trademarks of Intel Corporation in the U.S. and/or other countries. Bluetooth® is a trademark of its proprietor, used by HP, Inc. under license. USB Type-C™ and USB-C™ are trademarks of USB Implementers Forum. NVIDIA, GeForce and NVS are trademarks and/or registered trademarks of NVIDIA Corporation in the U.S. and other countries. AMD and Radeon are trademarks of Advanced Micro Devices, Inc. ENERGY STAR is a registered trademark owned by the U.S. Environmental Protection Agency. DisplayPort™ and the DisplayPort™ logo are trademarks owned by the Video Electronics Standards Association (VESA®) in the United States and other countries.

